

SUPERSEAL 1.0 CONNECTORS

FOR INDUSTRIAL & COMMERCIAL TRANSPORTATION

TERMINALS AND CONNECTORS









WF GO TO EXTREMES TO MAKE SURF EVERY CONNECTION COUNTS

TE Connectivity (TE) Industrial & Commercial Transportation (ICT) is a reliable provider of solutions for harsh environmental conditions. With a focus on employee expertise and durable products, we deliver the solutions and support our customers can count on.

Years ago, tractors, construction equipment, trucks, and boats had simple electrical systems that might have included electrical starting and a basic lighting package. Today, ECUs, joysticks, fuel-efficient engines, LED lights, and CAN systems are standard equipment. The need to protect sensitive electrical systems from vibration, moisture, dust, dirt, salt, and airborne particles has never been greater. TE Industrial & Commercial Transportation is a leader in supporting today's increasingly complex and sophisticated equipment and applications.

Our comprehensive line of products includes an unparalleled portfolio of rugged sensors, terminals, connectors, relays, and hybrid electric mobility solutions. These solutions are designed to withstand the harshest environmental conditions and to help vehicles operate safer, cleaner, and smarter.

Our solutions adapt to virtually any harsh environment application, including:



Motors and Gearboxes



Brake Units



Telematics Units



Sensors



Coupling at the Chassis



Wire-To-Wire Infotainment **Applications**



2,000+ **EMPLOYEES**



10,000 **CUSTOMERS**



20,000+ **DIFFERENT PARTS**

MARKETS WE SERVE





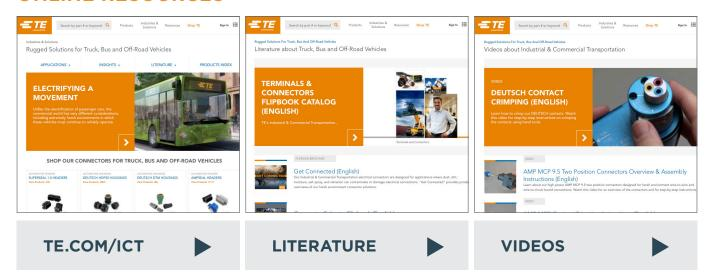


ON-HIGHWAY

OFF-HIGHWAY

RECREATIONAL TRANSPORTATION

ONLINE RESOURCES



TE SOLUTION CENTER

You can rely on TE Connectivity's helpful Solution Center team to provide answers to your general and technical questions.

Connect with our Solution Center staff at:

te.com/support



SUPERSEAL 1.0 Connectors

TE Connectivity's (TE) SUPERSEAL 1.0 connectors are designed to meet the increasing need for dependable, high-density, printed circuit board applications in harsh environments. SUPERSEAL 1.0 headers are available with right-angle pins. Various locking latch options including ergonomic lever, flange headers, and keying configurations are also available.

The receptacle connector housings incorporate pre-assembled secondary locks to help ensure correct and complete contact insertion into the housing and help prevent the contacts from backing out during mating. The secondary lock cannot be closed if the contacts are not correctly inserted into the connector housing. Receptacle connector housings with lever and hard silver-plated terminals provide a more ergonomic operation for the installer, making it easier to mate and unmate. They also provide improved performance under high levels of vibration to avoid unnecessary downtime.

Cavity plugs are available for sealing unused connector cavities. The double spring contact design (main spring and auxiliary anti-overstress spring) helps ensure low insertion and high contact forces.

TE's SUPERSEAL 1.0 connector product line provides a general market solution for sealed high-density wire-to-board connections that can withstand harsh environments in engine compartments.



Product Benefits6
Product Applications6
Product Documentation7
Performance Specifications7
Material Specifications7
Dimensions8
Configurations8
Stick Headers8
Potting Headers & Plugs9
Flange Headers & Receptacles with Backshell10
Flange Headers & Receptacles with Lever10
Contacts11
Backshells12
Sealing Plugs12
Tooling13

PRODUCT FEATURES & BENEFITS

- Accepts contact size 1.0 mm (up to 15 amps)
- 1.25-0.50 mm²
- 26, 34, and 60 cavity arrangements
- PCB mount
- Rectangular, thermoplastic housing
- · Integrated latch for mating
- TPA confirms contact alignment and retention
- Compact system minimizes packaging requirements
- Sealing reliability proven under harsh conditions
- Designed for ease of manual harness assembly, engine mounting and under hood environments
- Flange headers provide a simpler way for customers to install the product by sealed and bolted flange
- Plugs with lever and hard silver-plated terminals provide a more ergonomic operation for the installer, making it easier to mate and unmate, as well as improved performance under high vibration levels



KEY INDUSTRIES

SUPERSEAL 1.0 connectors can be utilized in the truck, bus, construction, agriculture, automotive, 2-wheeler and special vehicles industries.















Truck

Bus

Construction

Agriculture

Special Vehicles

Automotive

APPLICATIONS

SUPERSEAL 1.0 connectors can be utilized in the following applications:

- Wire-to-Board (1.0 mm) and control module applications, under engine hood or any location where sealing is required
- Battery Management Systems
- Instrument Cluster/Speedometer
- Electronic Fuel Injection











Wire-to-Board Control Modules

Battery Management Systems

Instrument Cluster/ Speedometer

Electronic Fuel Injection

PRODUCT DOCUMENTATION

	Potting Headers & Plugs	Lever Versions	Crimp Only
Product Specification	108-78140	108-160647	-
Application Specification	114-160220	114-160483	114-78011

PERFORMANCE SPECIFICATIONS

Current	Up to 15 amps
Temperature	Operating at temperatures -40°C to +125°C
Durability	After cap housing is connected, the plug housing is mated and then 78.4 N force is applied in a rocking motion. 25 test cycles.
Insulation Resistance	100 megohms minimum. Test between adjacent contacts and between contact and earth with insulation resistance meter of 500 volts DC.
Immersion	Per JIS D0203/ IP67 rating
Random Vibration	Tested in each of three mutually perpendicular axis. See product documentation 108-78140 and 108-160647.
Dielectric Withstanding Voltage	Insulation does not breakdown at 1000 volts AC or 1600 volts DC for duration of 1 minute between contacts and between contact and earth.
Voltage	250 volts AC, DC
Flammability	UL 94-V0-rated material

MATERIAL SPECIFICATIONS

Receptacle Seals	Silicone rubber
Housing	Glass-Filled PBT
ТРА	Glass-Filled PBT

DIMENSIONS








	SUPERSEAL 1.0 Plug Housing		SUPERSEAL 1.0 Pin Header				
Cavity	Overall Length A	Overall Height B	Overall Width C	Overall Length Vertical D	Overall Height E	Overall Width F	Overall Length 90° G
26	1.26 (32.1)	1.36 (34.5)	1.26 (32.1)	1.14 (29.0)	1.23 (31.4)	1.55 (39.5)	1.44 (36.5)
34	1.26 (32.1)	1.49 (38.0)	1.50 (38.2)	1.14 (29.0)	1.23 (31.4)	1.79 (45.5)	1.44 (36.5)
60	-	-	-	-	1.23 (31.4)	3.07 (78.0)	1.44 (36.5)

Dimensions are for reference only


CONFIGURATIONS




26 Positions 26 size 1.0 mm



26 Positions (2-row design) 26 size 1.0 mm



34 Positions 34 size 1.0 mm



60 Positions 60 size 1.0 mm

SUPERSEAL 1.0 MM STICK HEADERS

SUPERSEAL 1.0 mm stick headers are low profile pin carriers available for overmolding and integration into modules.

Position	Stick Header
26	2303344-2
34	2303344-1





26 Positions

34 Positions

SUPERSEAL 1.0 POTTING HEADERS & PLUGS

Position	Pin Header	Receptacle Housing	Keying Type	Locking
	9-6437287-8	3-1437290-7	1 (4 row)	Upper
	9-6437287-9	3-1437290-8	2 (4 row)	Upper
	6473423-1	1473416-1	3 (4 row)	Upper
	6473423-2	1473416-2	4 (4 row)	Upper
	5-6447223-0	3-1437290-7	1 (4 row)	Lower
	6437288-4	3-1437290-8	2 (4 row)	Lower
26	2-6437285-8	2-1437285-2	1 (4 row)	Double
	2-6437285-9	1-1447232-7	2 (4 row)	Double
	6437288-6	3-1437290-7	1 (4 row, vertical)	Upper
	6473418-1	3-1437290-8	2 (4 row, vertical)	Upper
	6473418-2	1473416-1	3 (4 row, vertical)	Upper
	6473711-1	1473712-1	1 (2 row)	Upper
	6473711-2	1473712-1	1 (2 row)	Lower
	6437288-1	4-1437290-0	1 (4 row)	Upper
	6437288-2	4-1437290-1	2 (4 row)	Upper
	2-6437285-5	4-1437290-0	1 (4 row)	Lower
	2-6437285-6	4-1437290-1	2 (4 row)	Lower
34	3-6437285-0	2-1437285-3	1 (4 row)	Double
	3-6437285-1	3-1437290-9	2 (4 row)	Double
	2-6447232-3	4-1437290-0	1 (4 row, vertical)	Upper
	2-6447232-4	4-1437290-1	2 (4 row, vertical)	Upper
	6437288-3	3-1437290-7 (26P), 4-1437290-0 (34P)	1 (4 row)	Upper
00	6473427-1	1473416-1 (26P), 4-1437290-1 (34P)	2 + 3 (4 row)	Upper
60	6437288-5	3-1437290-7 (26P), 4-143790-0 (34P)	1 (4 row)	Lower
	3-6437285-2	2-1437285-2 (26P), 2-1437285-3 (34P)	1 (4 row)	Double

FLANGE HEADERS & RECEPTACLES WITH BACKSHELL







Position	Pin Header	Receptacle Housing	Pin Type	Keying Type	Locking
	2384723-1	2389578-3*	Right Angle	1	Double
	2384723-2	2389578-4*	Right Angle	2	Double
	2384723-3	2389578-1	Right Angle	1	Upper
	2384723-4	2389578-2	Right Angle	2	Upper
34	2388688-1	2389578-1	Straight	1	Upper
	2388688-2	2389578-2	Straight	2	Upper
	1-2388688-3	2389578-3*	Straight	1	Double
	1-2388688-4	2389578-4*	Straight	2	Double
		2468445-1*		1	Upper

^{*}With smaller wire size according to customer requirement, please check the Custome Drawing along with terminals specs for details about product selection.

Note: Backshell part number information can be found on page 12 $\,$

FLANGE HEADERS & RECEPTACLES WITH LEVER





Position	Pin Header	Receptacle Housing	Pin Type	Keying Type	Locking
	8-2384723-5	2430273-1	Right Angle	1	N/A
7.4	8-2384723-6	2430273-2	Right Angle	2	N/A
34	8-2388688-5	2430273-1	Straight	1	N/A
	8-2388688-6	2430273-2	Straight	2	N/A

Note: Headers in this table can only mate with receptacle housings in this table.

CONTACTS

The SUPERSEAL 1.0 mm connectors commonly use the AMP Superseal double spring, stamped & formed contact system.

1.0 MM CONTACT PERFORMANCE SPECIFICATIONS

Durability	25 cycles, per "Kojiri" (rocking motion) durability test.
Current Rating	Up to 15 amps; consult TE product specification 108-78140.
Contact Retention (between contact and housing)	1.0 mm ≥ 58.8 N

Crimp Tensile Strength	Contact Size	Tensile Strength
	0.5 mm ² 0.85 mm ² 1.25 mm ²	≥ 88.2 N ≥ 127.4 N ≥ 176.4 N

STAMPED & FORMED RECEPTACLE TERMINALS - 1.0 MM



Size	Receptacle Strip Form	Wire Size (mm²)	Insulation Diameter (mm)	Finish
	3-1447221-5	0.3	1.4 - 1.7	Finish Copper alloy Gold over nickel (contact part), Tin over Nickel (crimp area)
	3-1447221-4	0.5	1.6 - 2.2	
	3-1447221-3	0.75 - 0.85	1.6 - 2.4	Copper alloy Gold over nickel (contact part), Tin over Nickel (crimp area)
1.0 mm	3-1447221-3	1.25	1.9 - 2.2	
	2461132-2	0.5	1.6 - 1.9	Hard Silver
	2461132-1	0.75 - 1.25	1.6 - 2.2	riaid Slivei
	1-2461132-2*	0.5	1.4 - 1.7	Tin
	1-2461132-1*	0.75 - 1.25	1.6 - 2.2	1111

^{*}In development. Contact TE for more information.

BACKSHELLS

Position	Part Number	Exit Angle	Plug Locking Type
34	2389576-1	180°	Single/Double Latch
	2389577-1	90°	Single/Double Latch
	2459350-1	90°	Lever

SEALING PLUGS

Open cavities provide pathways for contaminates to enter the connectors. To maintain seal integrity, any unused cavity must be filled with the appropriate size sealing plug.



Contact Size	Color	Part Number
1.0 mm	White	4-1437284-3

TOOLING

Tools are specific to the contact style. To create a proper crimp and achieve high performance specifications, contacts must be crimped with the recommended tooling.

HAND TOOLS FOR 1.0 MM CONTACTS



Receptacle P/N	Tool P/N	Description	
3-1447221-3	1454500.1	CERTI-CRIMP	
3-1447221-4	1454509-1	straight action hand tool with fixed dies	

AUTOMATED TOOLING FOR 1.0 MM CONTACTS



Receptacle P/N	Tool P/N	Description
3-1447221-3	2151705-1	OCEAN end feed applicator with mechanical feed
3-1447221-4	2151705-2	OCEAN end feed applicator with pneumatic feed

Note: Applicators with additional feed styles are available, contact your representative

ABOUT TE CONNECTIVITY

TE Connectivity is a global industrial technology leader creating a safer, sustainable, productive, and connected future. Our broad range of connectivity and sensor solutions enable the distribution of power, signal and data to advance next-generation transportation, renewable energy, automated factories, data centers, medical technology and more.

With more than 85,000 employees, including 9,000 engineers, working alongside customers in approximately 130 countries, TE ensures that EVERY CONNECTION COUNTS. Learn more at www.te.com and on LinkedIn, Facebook, WeChat, Instagram and X (formerly Twitter).

LET'S CONNECT

We make it easy to connect with our experts and are ready to provide all the support you need. For additional information or product assistance, please contact your field representative or our customer service department. Additional information is also available on the website **te.com/ict.**

TECHNICAL SUPPORT

www.te.com/support

United States +1 800 522 6752 Germany +49 6151 607 1999 China +86 400 820 6015 Japan +81 44 844 8052

te.com

TE, TE Connectivity, TE connectivity (logo), SUPERSEAL, AMP, CERTI-CRIMP, OCEAN, and EVERY CONNECTION COUNTS are trademarks owned or licensed by the TE Connectivity plc family of companies.

Other product names, logos, and company names mentioned herein may be trademarks of their respective owners.

The information given herein, including drawings, illustrations and schematics which are intended for illustration purposes only, is believed to be reliable.

However, TE Connectivity makes no warranties as to its accuracy or completeness and disclaims any liability in connection with its use. TE Connectivity's obligations shall only be as set forth in TE Connectivity's Standard Terms and Conditions of Sale for this product and in no case will TE Connectivity be liable for any incidental, indirect or consequential damages arising out of the sale, resale, use or misuse of the product. Users of TE Connectivity products should make their own evaluation to determine the suitability of each such product for the specific application.

© 2025 TE Connectivity. All Rights Reserved.

ict-superseal1p0-cat-a4-1-1773985-2-en Revision 03-2025

