



## **FEATURES**

- Passive, long length sensor
- Very tough, water resistant and flexible
- ◆ Temperature stability to 85°C
- Self-shielded coaxial construction
- High voltage response
- Low impedance per unit length
- Field repairable
- Simplified interconnections

# **APPLICATIONS**

- Perimeter intrusion detection
- Safety and security fencing
- Door edge / vehicle bumper switch
- Cable tampering detector
- Traffic classification / counting
- Weather sensing (rain & hail)
- Structural NDT, strain, vibration
- Underwater acoustics
- Patient mattress monitor
- Sports scoring & foul line detection

# PIEZO COPOLYMER COAXIAL CABLE

## **SPECIFICATIONS**

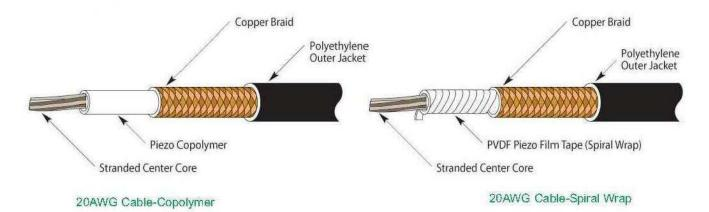
- Coaxial Design Piezo Sensor
- Shielded Construction
- Ideal for Linear Application
- Rugged
- Water Resistant
- Piezo Film Technology

**Piezo Cable** is another form of Piezo polymer sensors, designed as a coaxial cable, the Piezo polymer is the "dielectric" between the center core and the outer braid. When the cable is compressed or stretched, a charge or voltage is generated proportional to the stress.

Piezo cable has a number of advantages in certain applications. Due to its coaxial design, the cable is self-shielded, allowing its use in a high EMI environment. The Piezo cable can be spliced to passive coax, using standard coax splice techniques. It is extremely rugged and will stand up to heavy loads. Its linear format makes it ideal for monitoring large areas.

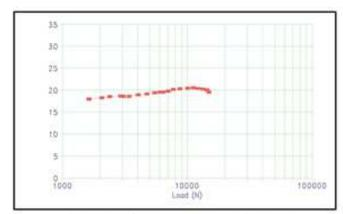
Two versions of the Piezo cable are offered, copolymer and spiral. With the copolymer version, a special version of the piezo material is extruded directly onto the inner conductor and then polarized. With the spiral wrap, strips of the PVDF film are double helically wound around the inner conductor. The copolymer is a much more expensive raw material and is available on a more limited basis than the standard PVDF.

# **CONSTRUCTION**

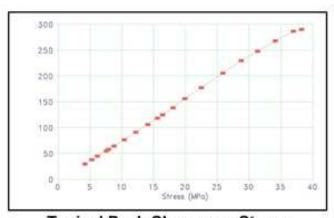


# **SPECIFICATIONS**

Typical Properties	Units	Spiral Cable	Copolymer Cable
Outside Diameter	mm	2.69	2.72
Capacitance @ 1 kHz	pF/m	950	655
Weight	Kg/km	14.5	15.5
Resistance (Shield)	DCR/km	47	47
Tangent Delta	@ 1 kHz	0.016	0.017
Hydrostatic Piezo Coefficient	pC/N	20	15
Hydrostatic Piezo Coefficient	Vm/N		150 x 10 <sup>-3</sup>
Resistance (Center)	DCR/km	31	31

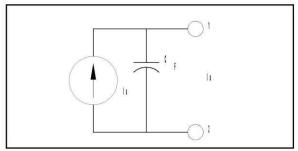


Typical Sensitivity vs. Load

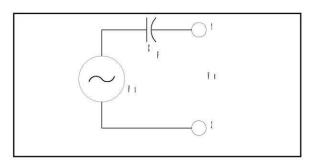


Typical Peak Charge vs. Stress

# **EQUIVALENT CIRCUIT**



**Current Source** 



**Voltage Source** 

# TYPICAL INTERFACE CIRCUITS

# Example 1:

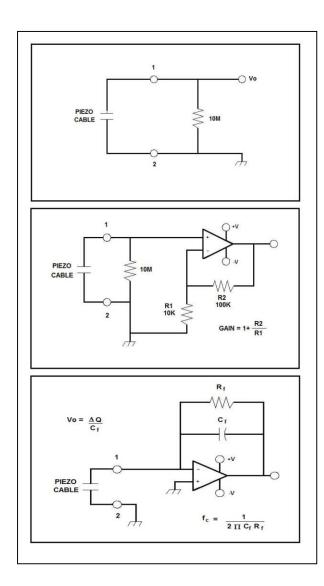
- Taxiway sensor (100 m cable)
- Large impact force (aircraft or truck)
- Low frequency event (0.1...10 Hz)

# Example 2:

- Fence sensor (1 km cable)
- Small vibration signals (intruder)
- ◆ Higher frequency (10 Hz...10 kHz)

# Example 3:

- Step switch mat (1 m cable)
- Foot pressure
- ◆ Low frequency (0.1 Hz...100 Hz)



# **ORDERING INFORMATION**

	Dimensions		Capacitance	
Description	Center Core INCHES (mm)	Outside Dia. INCHES (mm)	pF/ft (pF/m)	Part Number
20 AWG Piezo Cable (copolymer)	.040 (1.02)	.107 (2.72)	200 (655)	1005646-1
20 AWG Piezo Cable (spiral)	.040 (1.02)	.105 (2.67)	279 (980)	1005801-1

## **NORTH AMERICA**

Measurement Specialties, Inc., a TE Connectivity Company Tel: +1-800-522-6752 Email: customercare.dtmd@te.com

#### **EUROPE**

MEAS Deutschland GmbH a TE Connectivity Company Tel: +49-800-440-5100 Email: customercare.dtmd@te.com

#### **ASIA**

Measurement Specialties (China), Ltd., a TE Connectivity Company Tel: +86 0400-820-6015 Email: customercare.chdu@te.com

## TE.com/sensorsolutions

Measurement Specialties, Inc., a TE Connectivity company.

Measurement Specialties, TE Connectivity, TE Connectivity (logo) and EVERY CONNECTION COUNTS are trademarks. All other logos, products and/or company names referred to herein might be trademarks of their respective owners.

The information given herein, including drawings, illustrations and schematics which are intended for illustration purposes only, is believed to be reliable. However, TE Connectivity makes no warranties as to its accuracy or completeness and disclaims any liability in connection with its use. TE Connectivity's obligations shall only be as set forth in TE Connectivity's Standard Terms and Conditions of Sale for this product and in no case will TE Connectivity be liable for any incidental, indirect or consequential damages arising out of the sale, resale, use or misuse of the product. Users of TE Connectivity products should make their own evaluation to determine the suitability of each such product for the specific application.

© 2015 TE Connectivity Ltd. family of companies All Rights Reserved.

