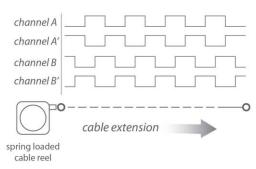




The heart of the PT1E is an incremental optical encoder which delivers a quadrature formatted digital pulse train. This compact transducer is available with several resolution options for a wide variety of applications from high accuracy position feedback to slow velocity feedback requirements.

The PT1E has many options available including full stroke measurement ranges from 0-2 inches up to 0-50 inches, different output drivers and alternate measuring cable exits.

Output Signal



-- see ordering information for available channels

PT1E Cable Actuated Sensor Industrial Grade • Incremental Encoder

Linear Position to 50 inches (1270 mm) Aluminum and Polycarbonate Enclosure Compact Design • Incremental Encoder Output Signal IP65 • NEMA 4 Protection

General

Full Stroke Range	0-2 to 0-50 inches
Output Signal	incremental encoder (quadrature)
Accuracy	± 0.04% full stroke
Repeatability	± 0.02% full stroke
Resolution Options	25 to 1250 pulses per inch
Measuring Cable	.019-in. dia. nylon-coated stainless steel
Enclosure	glass-filled polycarbonate and black anodized aluminum
Sensor	optical encoder
Maximum Retraction Acceleration	see ordering information
Weight	1 lb. max.

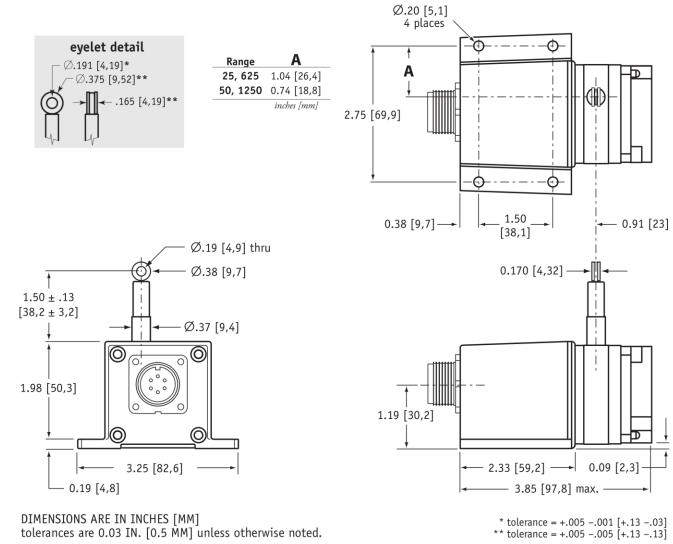
Electrical

Input Voltage	see ordering information
Input Current	see ordering information

Environmental

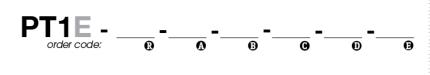
Enclosure	NEMA 4, IP 65
Operating Temperature	0° to 160°F (-17° to 71°C)
Vibration	up to 10 g to 2000 Hz maximum

Outline Drawing



Ordering Information





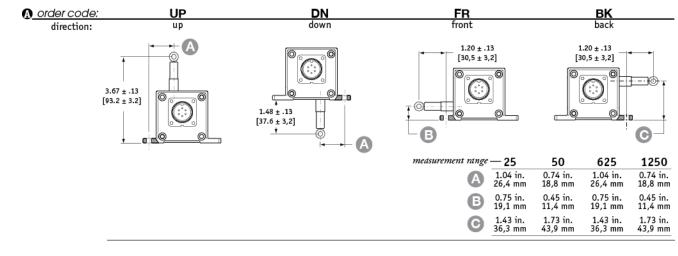
Sample Model Number:

	P	1 E - 2 5 - UP - 50 -	AB-TTL - MC4 - SG
	₿	range:	25 inches
1	Ø	measuring cable exit:	up
	Ô	resolution:	50 pulses per inch
1	Ō	electrical connection:	4-pin micro connector
	Ð	output signal:	TTL/CMOS driver, Channels A,B
	O	cable guide:	spring-loaded guide

Full Stroke Range:

i un on one mange.				
R order code:	25	50	625	1250
full stroke range, min:	25 in.	50 in.	625 mm	1250 mm
cable tension (±20%):	12 oz.	б оz.	3,3 N	1,6 N
cable acceleration, max.:	11 g	4 g	11 g	4 g
resolution options:	50, 500, 1000, 1250 pulses per inch	25, 250, 500, 625 pulses per inch	2, 20, 40, 50 pulses per mm	1, 10, 20, 25 pulses per mm

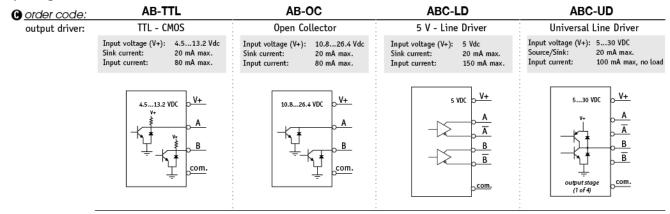
Cable Exit:



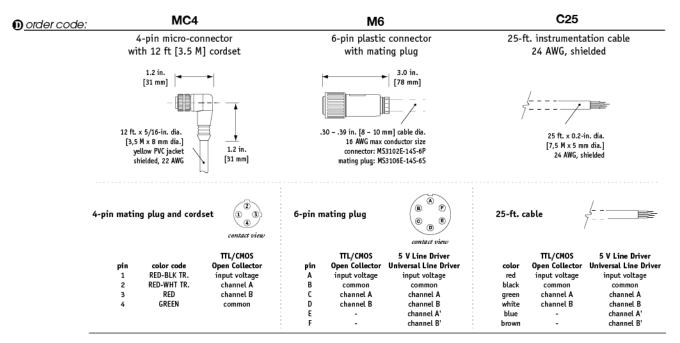
Resolution

B _order code:	50	500	1000	1250
25-inch full stroke range:	50 ±1 pulses per inch	500 ±10 pulses per inch	1000 ±20 pulses per inch	1250 ±24 pulses per inch
B_order code:	25	250	500	625
50-inch full stroke range:	25 ±0.5 pulses per inch	250 ±5 pulses per inch	500 ±10 pulses per inch	625 ±12 pulses per inch
	_			
B _order code:	2	20	40	50
① <u>order code:</u> 625 mm full stroke range:	2 2 ±0,04 pulses per mm	20 20 ±0,4 pulses per mm	40 40 ±0,8 pulses per mm	50 50 ±1 pulses per mm
	-			
	-			
625 mm full stroke range:	-		40 ±0,8 pulses per mm	50 ±1 pulses per mm

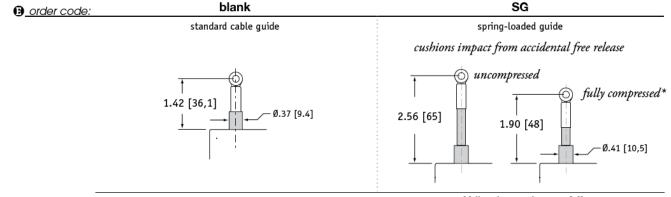
Output Signal



Electrical Connection:



Cable Guide:



*note: start of full stroke range begins at full compression point

NORTH AMERICA

Measurement Specialties, Inc., a TE Connectivity company 20630 Plummer Street Chatsworth, CA 91311 Tel +1 800 423 5483 Tel +1 818 701 2750 Fax +1 818 701 2799 info@celesco.com

TE.com/sensorsolutions

Measurement Specialties, Inc., a TE Connectivity company.

Measurement Specialties, TE Connectivity, TE Connectivity (logo) and EVERY CONNECTION COUNTS are trademarks. All other logos, products and/or company names referred to herein might be trademarks of their respective owners.

The information given herein, including drawings, illustrations and schematics which are intended for illustration purposes only, is believed to be reliable. However, TE Connectivity makes no warranties as to its accuracy or completeness and disclaims any liability in connection with its use. TE Connectivity's obligations shall only be as set forth in TE Connectivity's Standard Terms and Conditions of Sale for this product and in no case will TE Connectivity be liable for any incidental, indirect or consequential damages arising out of the sale, resale, use or misuse of the product. Users of TE Connectivity products should make their own evaluation to determine the suitability of each such product for the specific application.

© 2015 TE Connectivity Ltd. family of companies All Rights Reserved.

PT1E 12/01/2015