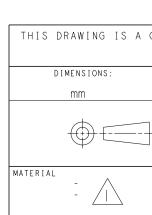
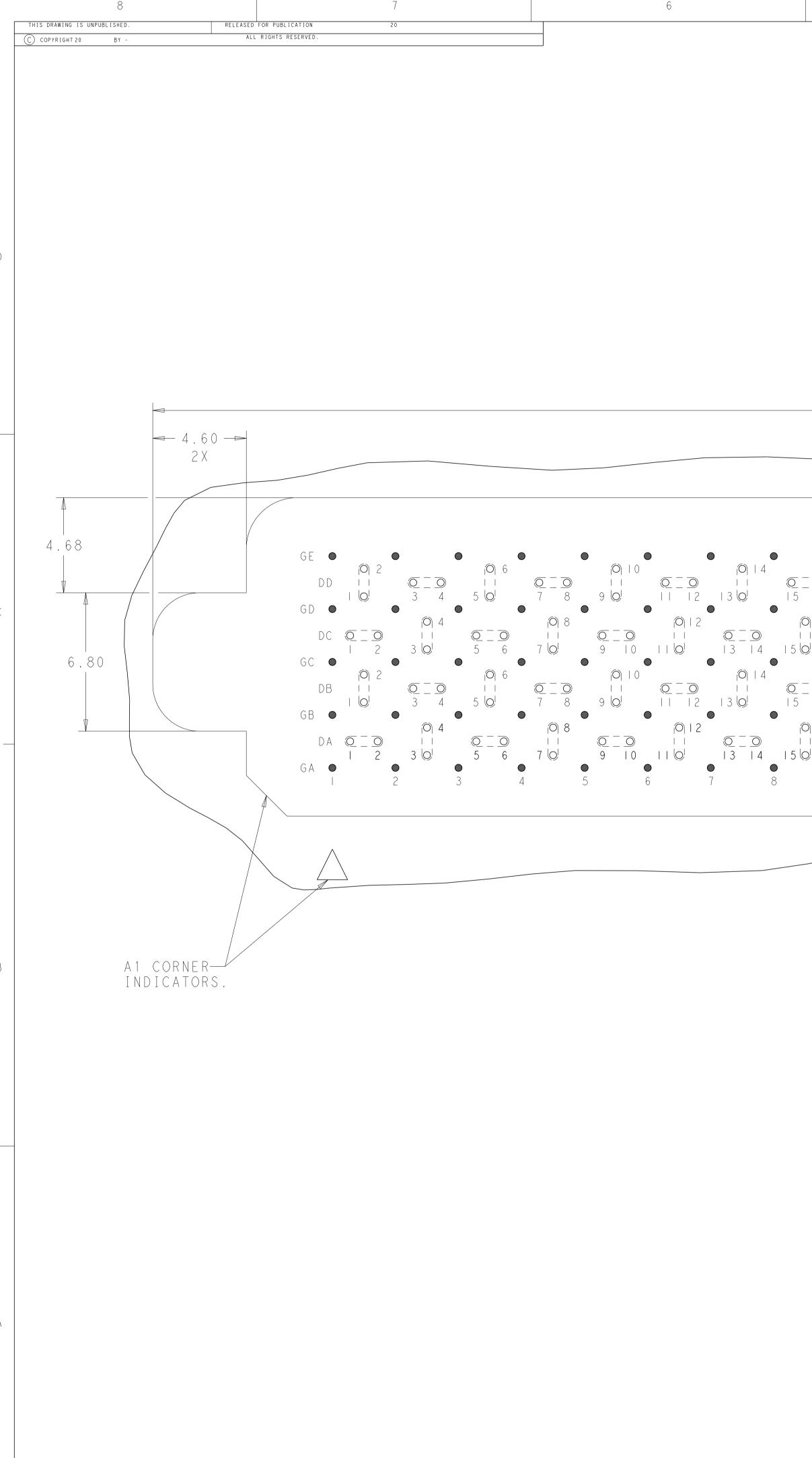


4805 (3/11)



		2					1				_
	LOC G P	DIST	P	LTR		REVISIONS DESCRIPTION		DATE	DWN	APVD	
				A	REVISED PER	ECO-12-018201		170CT2012	КН	MH	
MATERIA											
UL94 V	- ()				,	_ AMMABIL	ITY RAT	ING			
CONTAC	Т: С	OPP[ER	ΑL	LOY						
						NTS OF T Based on	E PRODU(N TELCOR				
GR-121	7 - C C	RE F	- 0	r s	YSTEM Q	JALITY L D ENVIRC	EVEL II	,			
(CENTR	AL C) F F (СE).							
SEE TE TEST S				SPE	CIFICAI	ION 108-	-2375 FO	K			
					HOWN DAR	KENED)	ARE TYPI	CALL	Y		
USED A											
HOLE L	OC A T	ION	W	ΙΤΗ	IN HOLE	PATTERN	FINES HC N. POSIT	IONAL			
							JCIAL MA CUSTOM				
AREA RE	e s e r '	VED	FC	R ⁻	TE CONNE	СТІVІТҮ	LOGO.				
					PART NUM	IBER (X-	× × × × × × × -	X) A	ND		
DATE C							HOLE PA	TTER			
to est	ABL I	SH /	ΑL	I G N			TADER AN		N		
RECEPT						EMENTS	- SIGNAL				
HOLE S	ΙZΕ	PRI(ЭR	ТC	PLATIN	$G = \emptyset O$.	420±0.0I				(
CALCUL	ATED) FIÌ	\mathbf{V}	SHE	D HOLE	= 0.038± SIZE = Ø	50.344 ± 0).039			
THESE THE PC	DIME B TH	NSI (N C N E I	SA SS	PPLY TO FROM THI	THE TOP E CONNEC	PI.25mm CTOR MOU	OF NTING			
SIDE.											
							- POWER: 700±0.02				
COPPER	PLA	TING	Ĵ	ТΗΙ	CKNESS	= 0.038±					
THESE	DIME	NSI	ΝC	S A	PPLY TO	THE TOP	PI.50mm CTOR MOU	ΟF			
SIDE.	DIN	IICNI	NE	00	FROM IN	e connec	, I U R MUU	NTING			
			_				E POS				
4 DIF	FE	RE	Λ.	TIA	AL PA	IRS +	GROU	NDS	5		
13 TC)TA	L	S	Gľ	NAL C	ONTA	CTS				
POW	ER	С	C	NΤ	ACTS						
7 F I A1	ND S	7 F	2	ΔR	F ALSO /	VAILABL	F				
			L	1 1 1 1		,,,,, ,,,,,	_				

	YES	MATTE Sn	5 - 2 4 3 5 4 -
	TES	Sn/Pb	2 4 3 5 4 -
	TOOLED	CONTACT TAIL PLATING	PART NUMBER
CONTROLLED DOCUMENT.	DWN 02DEC2010 HAMNER снк 03DEC2010 D. TROUT		TE Connectivity
TOLERANCES UNLESS OTHERWISE SPECIFIED: 0 PLC \pm - 1 PLC \pm - 2 PLC \pm 0.13 3 PLC \pm 0.013	APVD 03DEC2010 J. FEDDER PRODUCT SPEC 108-2375 APPLICATION SPEC	_ RECEPTAC HALF-WIDE	LE ASSEMBLY, E, 64/213/6P, EZZANINE CONNECTOR
4 PLC ±- ANGLES ± FINISH -	WEIGHT -	SIZE CAGE CODE DRAWING NO $A \downarrow 0 0 7 7 9 \bigcirc 2 \mid 4$	3541 -
-	CUSTOMER DRAWING	S	SCALE 6:1 SHEET 1 OF 3 REV A



4805 (3/11)

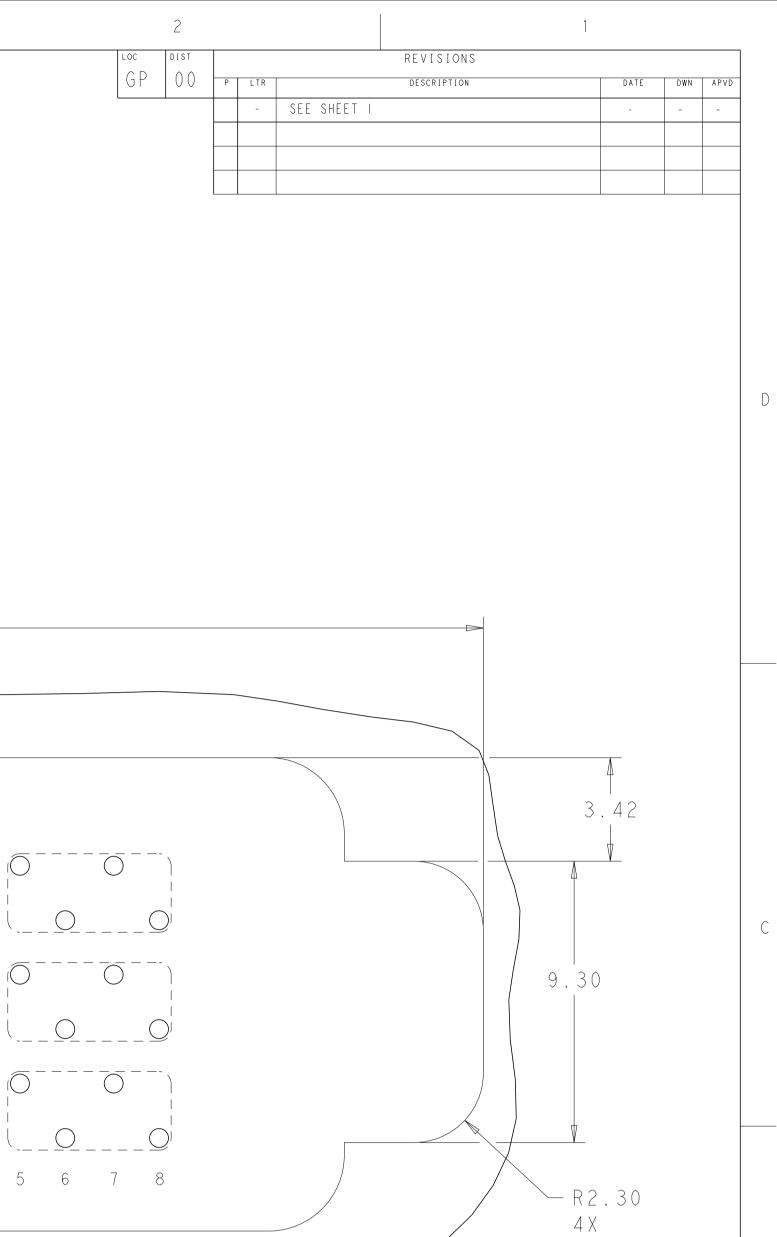
(86.65)		
$ \begin{array}{c} \begin{array}{c} \begin{array}{c} 0 \\ 1 \\ 1 \\ 5 \\ 0 \end{array} \\ \begin{array}{c} 0 \\ 1 \\ 1 \\ 5 \\ 0 \end{array} \\ \begin{array}{c} 0 \\ 1 \\ 1 \\ 1 \\ 1 \\ 1 \\ 1 \\ 1 \\ 1 \\ 1 \\$		
$ \begin{array}{c ccccccccccccccccccccccccccccccccccc$		
Image: Internet internet Image: Interne	1 2 3 4	5
PCB LAYOUT AND PIN IDENTIFICATION	MATED SEE SI	CONNE(HEET 3
SHOWN FROM CONNECTOR SIDE scale 8:1		

4

5

3

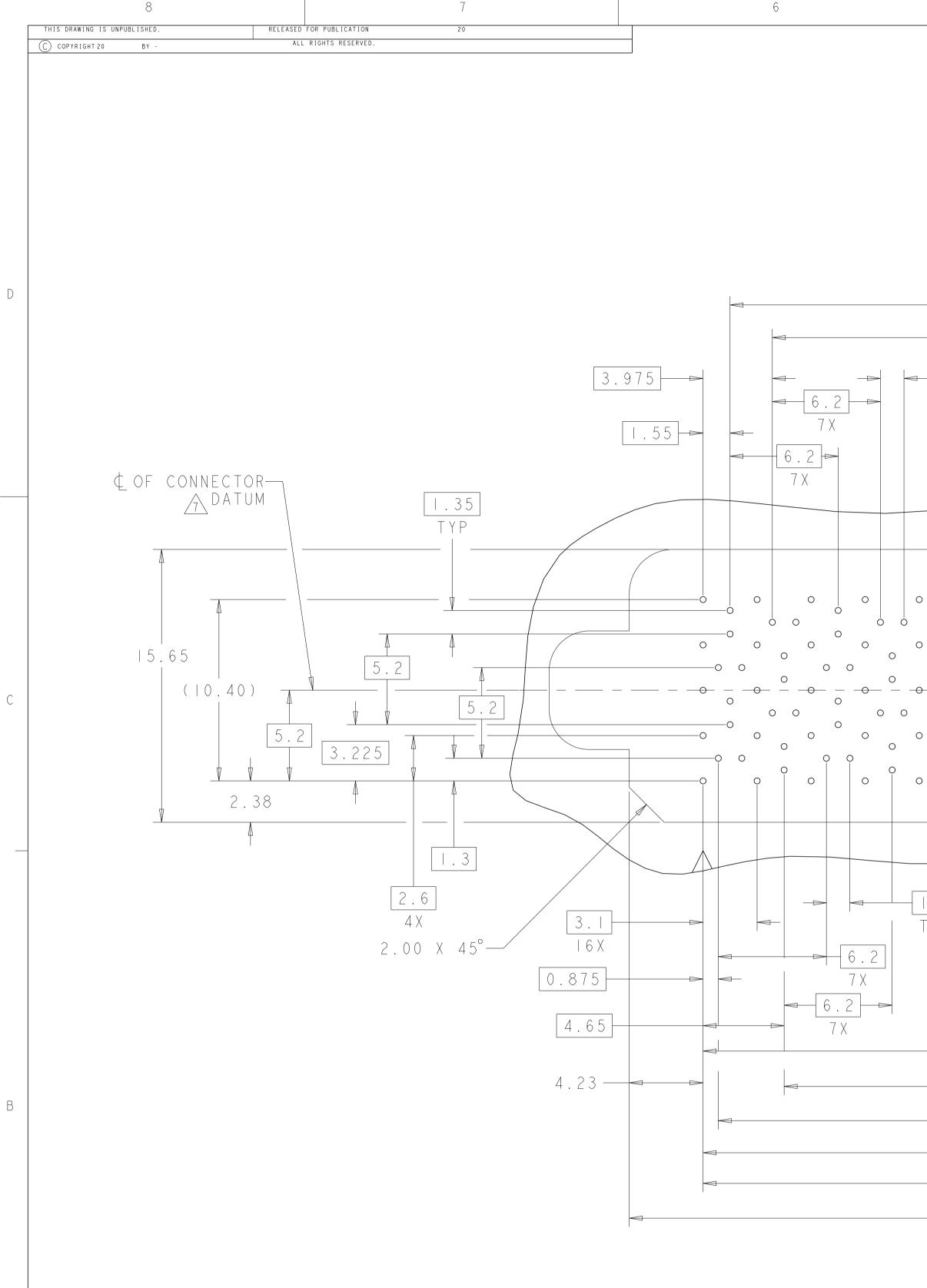
THIS	DRAWING	ΙS	А
	DIMENSIONS	:	
	mm		
	ÐE		
	\rightarrow		
MATERIA	L		
	-		



NECTOR OUTLINE 3 FOR LOCATION TO HOLES

CONTROLLED DOCUMENT.		DWN 02DEC2010 HAMNER	
		СНК 03DEC2010 D. TROUT	TE Connectivity
	TOLERANCES UNLESS OTHERWISE SPECIFIED:	APVD 03DEC2010	NAME RECEPTACLE ASSEMBLY,
	0 PLC ±- 1 PLC ±-	PRODUCT SPEC	HALF-WIDE, 64/213/6P,
7	$2 PLC \pm 0.13$ 3 PLC ± 0.013	108-2375 APPLICATION SPEC	STRADA MESA MEŹZANINE CONŃECTOR
	4 PLC ±- ANGLES ±1	4 - 3249	SIZE CAGE CODE DRAWING NO RESTRICTED TO
	FINISH -	WEIGHT _	$A = \begin{bmatrix} 0 & 0 & 7 & 7 & 0 \\ 0 & 0 & 0 & 7 & 0 \end{bmatrix} = \begin{bmatrix} - & 0 & 0 & 0 \\ 0 & 0 & 0 & 0 & 0 \end{bmatrix}$
	-	CUSTOMER DRAWING	SCALE 6.1 SHEET 2 OF 3 REV A

В



А

4805 (3/11)

(43.40) —		(∅0.342 ⊕∅0.0 213X
<pre></pre>		
MATED CONNECTOR OUTLINE		
I.35 TYP ♪ ¢ OF CONNECTOR DATUM		4.6
(43.40) (43.40) (43.40) (49.60)		
53.196		9.3

4

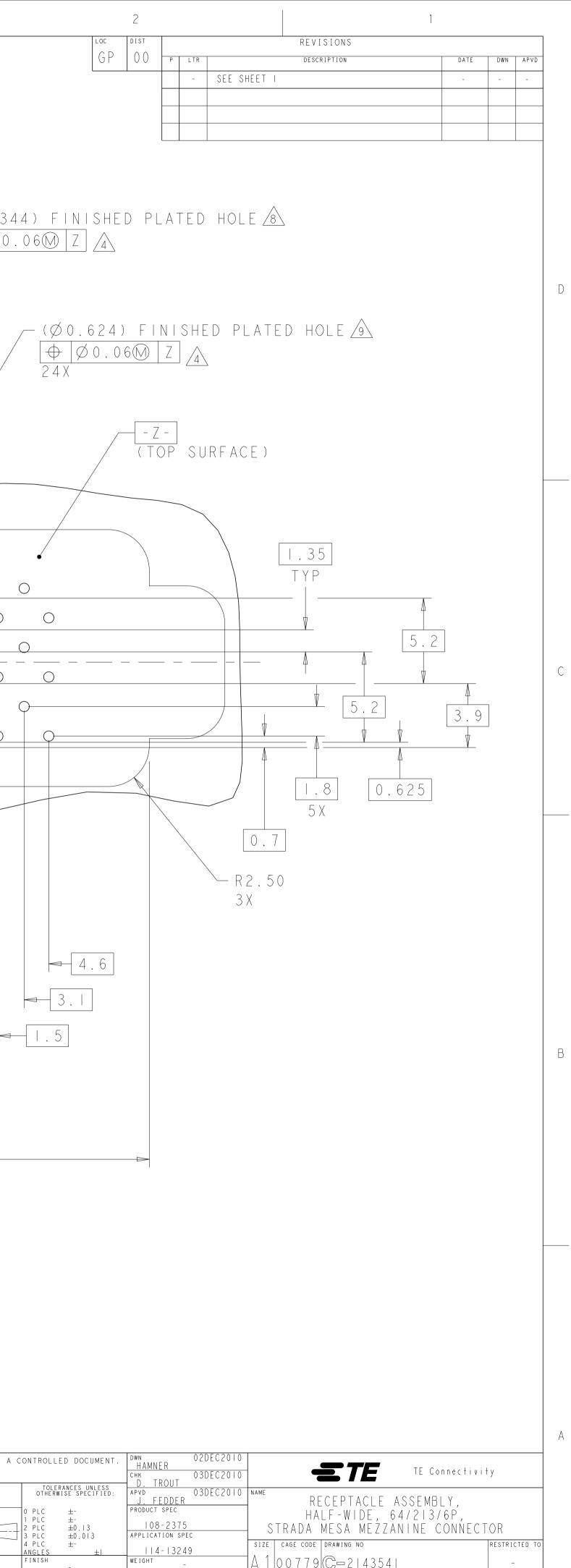
5

3

PCB HOLE PATTERN

SHOWN FROM CONNECTOR SIDE scale 6:1

THIS DRAWING IS A	١
DIMENSIONS:	
mm	
MATERIAL	
-	
-	



||4-|3249

-

CUSTOMER DRAWING

/EIGHT

-

RESTRICTED TO

SCALE 6:1 SHEET OF 3 REV A