



## **Features**

- Removable cable option
- Custom Polyurethane or ETFE Cable Lengths
- ✤ Optional PVC jacketed steel armored cable
- Welded 316SS or Titanium
- ▲ Custom Level Ranges up to 230 ft. (70m) H<sub>2</sub>O
- Multiple Nose Cap Options
- Shipped with Long-Life Vent Filter

## **Applications**

- Groundwater Monitoring
- ✤ Down Hole
- Surface Water Monitoring
- Tailrace and Forebay Monitoring
- Oceanographic Research

## **Specifications**

|--|

- SDI-12 Small Bore Submersible Level Transducer
- ±0.05% FS Total Error Band
- **Economical Digital Transducer**
- **Optional Lifetime Lightning Protection**
- Two year warranty

The KPSI 355 submersible hydrostatic level transducer is specifically designed for small bore applications and to meet the rigorous environments encountered in ground water level measurements. Incorporating a highly stable media-isolated sensor, the KPSI 355 features SDI-12 serial-digital interface. SDI-12 is a standard for interfacing data recorders with microprocessor-based sensors, especially in the environmental monitoring field.

The KPSI 355 is an excellent choice for applications that require minimal current drain. It will accommodate cable lengths between sensors and recorder up to 1000 feet. Removable cable option allows easy substitution of transducers and cables. A new removable nose cap option extends product applications.

PARAMETER		COMMENT			
LEVEL RANGES					
Full Scale Level Ranges (intermediate level ranges are available)	10 thru 230 ft. (3 thru 70m) $\rm H_{2}0$	Vented Gage Reference			
Proof Pressure	1.5 x FS				
Burst Pressure	2.0 x FS				

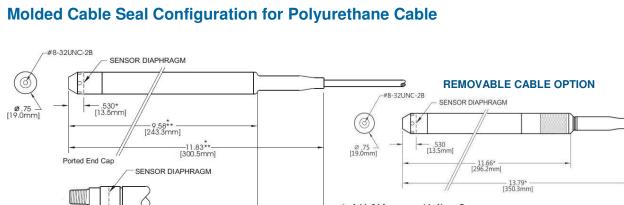
STATIC PERFORMANCE (Combined Errors Due to Nonlinearity, Hysteresis, Non-repeatability, and Thermal Effects over the Compensated Temperature Range)					
Level	±0.05% FS TEB	For level ranges > 10 ft. (3m) $H_2O$			
	±0.10% FS TEB	For level ranges $\leq$ 10 ft. (3m) H <sub>2</sub> O			
Temperature	+0.5ºC				
Excitation	±0.5 VDC	8 to 28 volts			
Resolution	+0.0001% FS				

MEASUREMENT RESOLUTION					
Level	±0.0001%FS				
Temperature	±0.001°C				
Excitation	±0.1 VDC				
ENVIRONMENTAL					
Wetted Materials	316 SS or Titanium; FKM; polyurethane or ETFE				
Compensated Temp Range	0 to 50ºC				
Operating Temp Range	-20 to 60 <sup>⁰</sup> C	When attached to polyurethane cable			
Protection Rating	IP 68, NEMA 6P				
ELECTRICAL					
Excitation	6-28V – VDC output				
Input Current	8 mA max 1.0 mA	Average current during data acquisition Quiescent			
Interface	SDI-12, version 1.3 RS-485	SDI-12 protocol			
CERTIFICATIONS					
	CE compliant	EN 61326-1:2013 and 61326-2-3:2013			
PHYSICAL					
Approximate Weight	0.75 lbs. (340 g) transducer 0.05 lbs./ft. (79 g/m) cable				
Cable Jacket Material	Polyurethane ETFE				
	Armored polyurethane (optional 859 accessory)	PVC Jacketed steel armored polyurethane Polyurethane			
Cable Pull Strength	200 lbs. (90 kg)	Polyureinane			
Cable Number of Conductors	4				
Cable Conductor Size	22 AWG				
Cable Seal	Molded PolyurethaneFor polyurethane cableFKM GlandFor ETFE cable				
LIGHTNING PROTECTION (powe	r supply needs to be limited to 150mA to avoid lock	up of the gas tube after a suppression event)			
Life Expectancy	>1,000 Operations				
Peak Clamping Voltage	36 Volts				
D T	10 2000				
Response Time	<10 nsecs				

# Removable Cable and Nose Cap Options



TE CONNECTIVITY SENSORS /// KPSI 355



### Dimensions

1.510 [38.35mm]

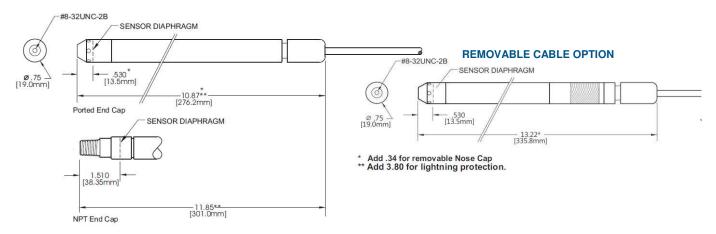
NPT End Cap



#### Gland Cable Seal Configuration for ETFE Cable

- 12.81\*\* [325.4mm]

- 10.56\*\*-[268.2mm]

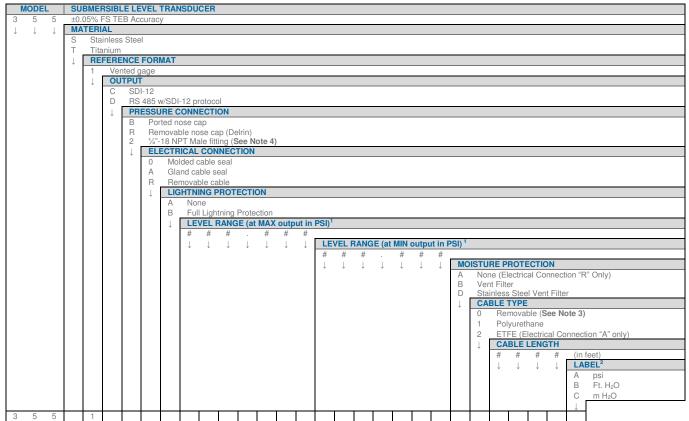


## **Electrical Termination and Removable Cable Options**

ELECTRICAL TERMINATION				
22AWG CONDUCTORS IN A SHIELDED CABLE WITH VENT TUBE				
SDI-12	RED BLACK WHITE	+ SUPPLY - SUPPLY SIGNAL		
RS-485	RED BLACK WHITE GREEN	+ SUPPLY - SUPPLY RS485-A RS485-B		
ALL	DRAIN WIRE	SHIELD		

MODEL	REMOVABLE CABLE								
8 5 9									
$\downarrow \downarrow \downarrow \downarrow$	MATERIAL								
	S	S Stainless Steel							
	Т	T Titanium							
	$\downarrow$								
		С	SDI-1	II-12					
		D	RS 4	RS 485 w/SDI-12 protocol					
		$\downarrow$	ELEC	ELECTRICAL CONNECTION					
			0	Molded cable seal					
			A	Gland cable seal					
			$\downarrow$	CABLE TYPE					
				1	1 Polyurethane				
				2	2 ETFE (Connection A Only)				
				4					
				$\downarrow$	CABLE LENGTH				
					#	#	#	(in feet)	
8 5 9									

### Ordering Information



The part number requires two level range limits, corresponding to the maximum and minimum analog outputs of the transducer, to be specified in **pounds per square inch (psi)** to three decimal places. The lower level range is typically 000.000 unless otherwise required. For reverse output requirements, enter the lower level range for the minimum output signal and the upper range for the minimum output. Use the following conversion factors: Ft. H<sub>2</sub>O / 2.3073 = psi // m H<sub>2</sub>O / 0.703265 = psi Examples: 10 ft. H<sub>2</sub>O / 2.3073 + 3.334 psi (Enter 004.334 in the part number), 10 m H<sub>2</sub>O / 0.703265 = 14.219 psi (Enter 014.219 in the part number) For sealed gage reference add local atmosphere when converting to psi. Contact PSI for assistance. Example:10 ft. H<sub>2</sub>O / 2.3073 + 14.7 = 19.034 psi (Enter 019.034 in the part number)

- 2 Units of measure on standard MEAS label. Contact Measurement Specialties if private labeling is required.
- 3 Removable / Armored Cable must utilize Electrical Connection R only. Removable / Armored cable must be ordered as separate 859 Removable Cable Assembly Part Number (see guide on page 3).

**EUROPE** 

4 1/4" MNPT cap is only available in Stainless Steel and for ranges below 100 PSI.

#### **NORTH AMERICA**

Notes:

Measurement Specialties, Inc., a TE Connectivity company Tel : 1-800-522-6752 Email: <u>customercare.hmpt@te.com</u>

#### te.com/sensorsolutions

Measurement Specialties Inc., a TE Connectivity company.

Measurement Specialties (MEAS), American Sensor Technologies (AST), TE Connectivity, TE Connectivity (logo) and EVERY CONNECTION COUNTS are trademarks. All other logos, products and/or company names referred to herein might be trademarks of their respective owners.

Measurement Specialties (Europe), Ltd.,

a TE Connectivity company

Tel : +33 (0) 800-440-5100 Email: <u>customercare.dtmd@te.com</u> ASIA

Measurement Specialties (China), Ltd.,

Email: customercare.shzn@te.com

a TE Connectivity company

Tel : +86 755 3330 5088

The information given herein, including drawings, illustrations and schematics which are intended for illustration purposes only, is believed to be reliable. However, TE Connectivity makes no warranties as to its accuracy or completeness and disclaims any liability in connection with its use. TE Connectivity's obligations shall only be as set forth in TE Connectivity's Standard Terms and Conditions of Sale for this product and in no case will TE Connectivity be liable for any incidental, indirect or consequential damages arising out of the sale, resale, use or misuse of the product. Users of TE Connectivity products should make their own evaluation to determine the suitability of each such product for the specific application.

© 2016 TE Connectivity Ltd. family of companies All Rights Reserved.

#### 06/2017

