





FEATURES

- Low mass compression style or tension compression with studs
- Sensitivity FSO: 2mV/V
- Low noise
- High reliability

APPLICATIONS

- Theatrical rigging loads
- Assembly forces
- Weighing
- Tool forces
- Thrust measurements
- Long period force measurements
- Product validation testing
- Hoist and winch loads

ELHM

Miniature Load Cell

SPECIFICATIONS

- Compression or tension/compression
- Ranges from 2.5 kN to 50 kN (500 lbf to 10 klbf)
- Metal foil strain gages for high stability

The **ELHM** load cell is a compact package able to fit into many applications where others cannot.

When compact design and superior stability are required, the **ELHM** load cell is the sensor for your application. The ELHM is provided with either SAE or metric threads for tension and compression applications.

Care should be exercised to isolate your **ELHM** from off-axis loads. The **ELHM** is a Poisson column design providing low full scale input deflection and superior stability for longer term measurements. Designed specifically to provide high zero stability, the **ELFM** is rated for a cycle life expectancy of typically 1 x 10^6 O-FS cycles of zero to full rated load.

The **ELHM** can be configured with a variety of different options to fine tune the instrument to your application: select from several standard compensated temperature ranges, input voltages, lead lengths or specify entirely unique combinations of these options.

On request, Instruction documents can be provided to ease the selection and use of our sensors and provide helpful tips.

STANDARD RANGES

Ranges		Overrenge	Body	Sensitivity "FSO"	
N	lbf	Overrange	Compression	Tension & Compression	(nom.)
2.5K	500	1.5 x FS	ELHM-B2	-	2 mV/V
5K	1K	1.5 x FS	ELHM-B2	-	2 mV/V
10K	2K	1.5 x FS	ELHM-B3	ELHM-T3	2 mV/V
25K	5K	1.5 x FS	ELHM-B4	ELHM-T4	2 mV/V
50K	10K	1.5 x FS	ELHM-B4	ELHM-T4	2 mV/V

PERFORMANCE SPECIFICATIONS (typical values at temperature 23±3°C)

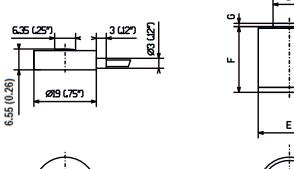
PARAMETERS	VALUES	NOTES				
Sensitivity "FSO"	2mV/V					
Supply voltage	5Vdc					
Input resistance	350Ω nom.					
Output resistance	350Ω nom.					
Non-repeatability	±0.25% FSO					
Non-linearity	±0.3%FS					
Hysteresis	±0.25%FS					
Thermal Zero Shift "TZS"	±0.02%FS /°C					
Thermal Sensitivity Shift "TSS"	±0.02% of reading /°C					
Operating temperature	-50°C to 120°C					
Compensated temperature	ompensated temperature 20°C to 80°C See option table for other temperature					
Zero offset	±0.04 mV/V					

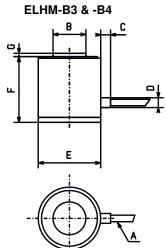
Note:

- 1. Electrical Termination: 3m shielded cable output as standard
- 2. Type B units have positive output in compression. Type T units have positive output in tension.
- 3. CE conformance according to EN 61010-1, EN 50081-1, EN 50082-1

DIMENSIONS (in metric and imperial)

ELHM-B2

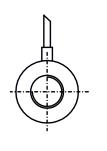


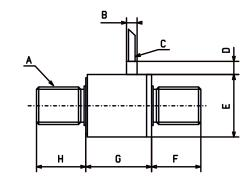


ITEM	ELHM-B3 10kN (2 klbf)	ELHM-B4 25 to 50 kN (5 to 10klbf)			
Α	3m (10 ft)	3m (10 ft)			
В	ø 10 (0.39")	ø 18 (0.71")			
С	3 (0.12")	3 (0.12")			
D	ø 3 (0.12")	ø 3 (0.12")			
E	ø 19 (0.75")	ø 25 (0.98")			
F	20 (0.79")	25 (0.98")			
G	1 (0.04")	1 (0.04")			

ELHM-T3 & -T4

3m (10 ft) Shielded cable

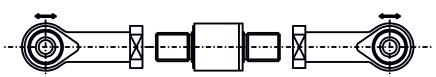




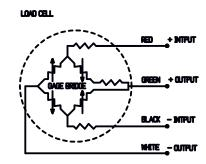
ITEM	ELHM-T3 10 kN (2 klbf)	ELHM-T4 25 to 50 kN (5 to 10 klbf)			
Α	-T3E : 3/8-24 UNF -T3M : M10x1.5	-T4E : 5/8-18 UNF -T4M : M16x2			
В	ø 3 (0.12")	ø 3 (0.12")			
С	3m (10 ft)	3m (10 ft)			
D	3 (0.12")	3 (0.12")			
Е	ø 19 (0.75")	ø 25 (0.98")			
F	15 (0.59")	25 (0.98")			
G	20 (0.79")	25 (0.98")			
Н	15 (0.59")	25 (0.98")			

INSTALLATION





CONNECTIONS



OPTIONS AND ACCESSORIES

OPTIONS	CODES	DESCRIPTIONS			
Compensated temperature ranges	Z0	-40°C to 20°C			
	Z 1	-20°C to 40°C			
	Z2	0°C to 60°C			
	Z*	Non-standard, contact factory			
Supply voltage	V00	Replace "00" with voltage between 1 and 10.			
Special cable length	L00F	Replace "00" with total length in feet with Lb range.			
	L00M	Replace "00" with total length in meters with N range.			
Connector wired to cable C		Microtech type male or equivalent (w/o mate)			
	RS	RJ telephone type male (w/o mate)			

ORDERING INFORMATION

Model	•	Body	Thread Type	•	Range & Unit	(1)	-	/Options
ELHM	1	B2 B2 B3/T3 B4/T4	M : Metric E : SAE	-	2.5KN 5KN 10KN 25KN 50KN	500L 1KL 2KL 5KL 10KL	-	/Z0, Z1, Z2, or Z* /V1 thru V10 or V* /L00F or L00M /C or RS

(1)Note: L=lbf; N=Newton.

Metric threaded units must have range in Newton and cable length in meters specified.

SAE threaded units must have range in lbf and cable length in inches specified.

Options can be multiple if compatible (e.g. ELHM-T3E-2KL-/Z1/L10F/C)

NORTH AMERICA

Measurement Specialties, Inc., a TE Connectivity Company Phone: +1 800 522 6752 Email: customercare.frmt@te.com

EUROPE

Measurement Specialties (Europe), Ltd. a TE Connectivity Company Phone: +31 73 624 6999 Email: customercare.lcsb@te.com

ASIA

Measurement Specialties (China), Ltd., a TE Connectivity Company Phone +86 400 820 6015 Email: <u>customercare.shzn@te.com</u>

TE.com/sensorsolutions

Measurement Specialties, Inc., a TE Connectivity company.

Measurement Specialties, TE Connectivity, TE Connectivity (logo) and EVERY CONNECTION COUNTS are trademarks. All other logos, products and/or company names referred to herein might be trademarks of their respective owners.

The information given herein, including drawings, illustrations and schematics which are intended for illustration purposes only, is believed to be reliable. However, TE Connectivity makes no warranties as to its accuracy or completeness and disclaims any liability in connection with its use. TE Connectivity's obligations shall only be as set forth in TE Connectivity's Standard Terms and Conditions of Sale for this product and in no case will TE Connectivity be liable for any incidental, indirect or consequential damages arising out of the sale, resale, use or misuse of the product. Users of TE Connectivity products should make their own evaluation to determine the suitability of each such product for the specific application.

© 2015 TE Connectivity Ltd. family of companies All Rights Reserved.

