



FEATURES

- ±60° total sensing range
- Internally damped
- Rugged plastic housing
- Connector or hard wire connection

APPLICATIONS

- Crawler / Blast Hole Drills
- Construction equipment
- Safe Load Indicators
- Oil well pump-off control

Electronic Clinometer

SPECIFICATIONS

- +/-60° sensing range
- Ratiometric and Bipolar DC models
- Sturdy plastic housing

The AngleStar® Electronic Clinometer is an angle measurement device that produces a DC voltage output signal proportional to the level and direction of angular displacement. The sensing element, which is fluid filled, produces a variable resistance as it is tilted in the sensitive axis. This change in resistance is then translated into a smooth DC output signal.

Also see our other models, *AccuStar*[®]-*EA*, *AccuStar*[®] IP-66 (voltage or 2-wire current output, IP-66 rating), and the *AngleStar*[®] **Protractor System** (AngleStar[®] Electronic Clinometer with digital readout).

Measurement Specialties, Inc. offers many other types of sensors. Data sheets can be downloaded from our web site at: http://www.meas-spec.com/datasheets.aspx

PERFORMANCE SPECIFICATIONS (COMMON)

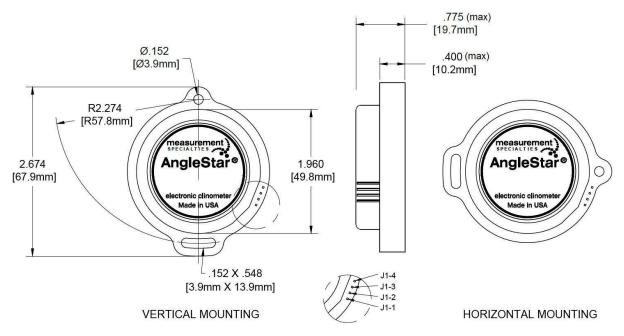
ELECTRICAL			
Total range	±60°		
Linear range	±45°		
Linearity			
Null to 10°	Null to 10° 0.1°		
10° to 45°	±1% of reading		
45° to 60°	Monotonic		
Resolution	0.001°		
Null repeatability	0.05°		
Cross axis error	<1% up to 45°		
Time constant	0.3 seconds		
Frequency response	0.5Hz @ -3db		
ENVIRONMENTAL/MECHANICAL			
Operating temperature range	-40° to +85°C		
Storage temperature range	-55° to +85°C		
Temp. coefficient of null 0.008° / ° C			
Temp. coefficient of scale factor	0.1% / ° C		
Electrical connection	Pin terminals (solderable)		
Mating connector	Shell = Molex #22-01-2041		
	Pins = Molex #08-50-0113		

Notes:

All values are nominal unless otherwise noted!

Dimensions are in inch [mm] unless otherwise noted

DIMENSIONS AND CONNECTIONS (COMMON)

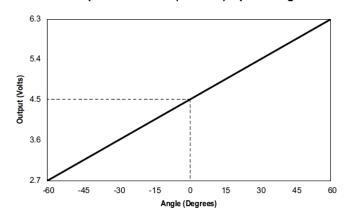


Dimensions are in inches [mm], and are nominal unless otherwise specified

RATIOMETRIC OUTPUT MODEL

The Ratiometric clinometer is a signal conditioned sensor that has been designed to operate like a potentiometer. It is a three wire device: power; power ground; and signal. The signal is referenced to power ground. A regulated power supply is required since the output is supply dependent. The midscale output, zero degrees, is 1/2 the supply voltage, while the scale factor is also supply dependent

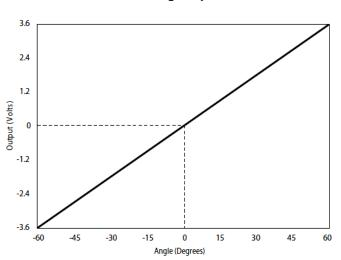
Output with +9VDC (nominal) input voltage



ELECTRICAL SPECIFICATIONS		
Input voltage (nominal)	+10VDC	
Input voltage range	+5 to +16VDC (regulated)	
Input current	3mA	
Scale factor (@ +10VDC input)	33.33mV / degree, ±10%	
Load resistance (min)	10kΩ	
Level output (0°)	1/2 Vcc	
ELECTRICAL CONNECTIONS		
J1-1	+ 5 to +16VDC (regulated)	
J1-2	Power ground	
J1-4	Signal output (referenced to power ground)	

ANALOG OUTPUT MODEL

The Analog clinometer is a signal conditioned tilt sensor designed for bipolar dc voltage operation. The clinometer requires a bipolar supply of ± 8 to ± 20 VDC and delivers an output of ± 3.6 VDC. This device is internally regulated for various applications. The output scale factor is fixed at a nominal 60mV per degree, and is not dependent upon supply voltage level.



ELECTRICAL SPECIFICATIONS		
Input voltage (nominal)	±12VDC	
Input voltage range ±8 to ±20VDC (unregulated)		
Input current	3mA / supply	
Scale factor (@ +9VDC input)	60mV / degree, ±10%	
Load resistance (min)	10kΩ	
Level output (0°)	0 VDC	
ELECTRICAL CONNECTIONS		
J1-1	+ 8 to +20VDC	
J1-2	- 8 to -20VDC	
J1-3	Power ground	
J1-4	Signal output (referenced to power ground)	

Analog Output

ORDERING INFORMATION

Model	Mounting Hole Orientation	Part Number	
Ratiometric	Vertical	02116009-000	
Ratiometric	Horizontal	02116109-000	
Analog	Vertical	02117009-000	
Accessories			
Mating Connector Kit (Shell and 4 pins)		04160003-000	

NORTH AMERICA

Measurement Specialties, Inc., a TE Connectivity Company 1000 Lucas Way Hampton, VA 23666 United States Phone: +1-800-745-8008 Fax: +1-757-766-4297 Email: sales@meas-spec.com Web: www.meas-spec.com

EUROPE

MEAS Deutschland GmbH a TE Connectivity Company Hauert 13 D-44227 Dortmund Germany Phone: +49-(0)231-9740-0 Fax: +49-(0)231-9740-20 Email: info.de@meas-spec.com Web: www.meas-spec.com

ASIA

Measurement Specialties (China), Ltd., a TE Connectivity Company No. 26 Langshan Road Shenzhen High-Tech Park (North) Nanshan District, Shenzhen 518057 China

Phone: +86-755-33305088 Fax: +86-755-33305099 Email: info.cn@meas-spec.com Web: www.meas-spec.com

TE.com/sensorsolutions

Measurement Specialties, Inc., a TE Connectivity company.

Measurement Specialties, TE Connectivity, TE Connectivity (logo) and EVERY CONNECTION COUNTS are trademarks. All other logos, products and/or company names referred to herein might be trademarks of their respective owners.

The information given herein, including drawings, illustrations and schematics which are intended for illustration purposes only, is believed to be reliable. However, TE Connectivity makes no warranties as to its accuracy or completeness and disclaims any liability in connection with its use. TE Connectivity's obligations shall only be as set forth in TE Connectivity's Standard Terms and Conditions of Sale for this product and in no case will TE Connectivity be liable for any incidental, indirect or consequential damages arising out of the sale, use or misuse of the product. Users of TE Connectivity products should make their own evaluation to determine the suitability of each such product for the specific application.

© 2015 TE Connectivity Ltd. family of companies All Rights Reserved.