

# **T92 Series Two-pole Power Relay**

- 30/40/50A switching capability
- Designed to control compressor loads to 3.5 tons, 110LRA / 25.3FLA
- Meets requirements of UL 508 and UL 873 spacings 8mm through air, 9.5mm over surface
- Meets requirements of VDE 8mm spacing, 4kV dielectric coil-tocontact
- Meets requirements of UL Class F construction
- UL approved for 600VAC switching (1.5HP)
- Screw terminal version (consult factory for availability, ratings)
- Anti-explosive version available (Meets EN 60079-15)
- WG version available (Meets EN 60335-1)

### Typical applications

HVAC, residential / commercial appliances, industrial controls, charging

Approvals
UL E22575; CSA LR48471; VDE 40019600; TUV R 50083843 0008;
TUV 15090924 002; TUV 15090883 001

Technical data of approved types on request.

Contact Data		
Туре	T92	T92H
Contact arrangement	2 form A (NO)	2 form A (NO)
	2 form C (CO)	
Rated voltage	277VAC	
Max. switching voltage	600VAC	
Rated current	30A/40A NO; 3A NC	50A NO
Overload current*	60A NO; 4.5A NC	75A NO
Contact material	Ag Alloy	
Min. recommended contact load	500mA (NO), 12VAC (	or 5VDC
	100mA (NC), 12VAC (	or 5VDC
Frequency of operation, with load	360 cycles p	er hour
Operate/release time max.,		
including bounce	25/25ms	
Initial contact resistance	< 100 mΩ at 6V	DC 1A
*Note: Minimum electrical endurar	_	

Contact	ratings1)	(T92H	Type)
111 500			

**UL508** 6x10<sup>3</sup> 50A, 277VAC, resistive, 85°C NO Note: Coil voltage 12-48VDC covered in UL approval

Contact ratings 1) (T92 Type)

Туре	Load	Cycles
UL508		
AgCdO		
NO	40A, 277VAC, resistive	6x10 <sup>3</sup>
NO	30A, 277VAC, resistive (DC coil only)	$250 \times 10^{3}$
NO	30A, 277VAC, resistive (AC coil only)	100×10 <sup>3</sup>
NO	10A, 600VAC, resistive	250x10 <sup>3</sup>
NO	1HP, 120VAC	100x10 <sup>3</sup>
NO	3HP, 240VAC	1x10 <sup>3</sup>
NO	1.5HP, 480 or 600VAC	100x10 <sup>3</sup>
NO	110LRA/25.3FLA, 240VAC	100x10 <sup>3</sup>
NO	7.3A, 240VAC, pilot duty	100x10 <sup>3</sup>
NO	20A, 28VDC, resistive	100x10 <sup>3</sup>
NO	TV10, 120VAC	25x10 <sup>3</sup>
NC	3A, 277VAC	100x10 <sup>3</sup>
NC	2A, 480VAC, general purpose	100x10 <sup>3</sup>
NC	1A, 600VAC	100x10 <sup>3</sup>













Contact	ratings 1) (T92	: Type)	(continued)
Type	Load		

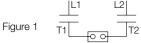
Туре	Load	Cycles		
AgSnOlnO				
ŇO	40A, 240VAC, resistive 85°C	50x10 <sup>3</sup>		
NO	30A, 277VAC, resistive (DC coil only)	250x10 <sup>3</sup>		
NO	30A, 277VAC, resistive (AC coil only)	100x10 <sup>3</sup>		
NO	20A, 506VAC, resistive	100x10 <sup>3</sup>		
NO	1.5HP, 120VAC, 2 pole making/breaking (Fig.1)	100x10 <sup>3</sup>		
NO	3HP, 240VAC, 3 phase (DC coil only)	100x10 <sup>3</sup>		
NO	3HP, 480VAC, 3 phase (DC coil only)	100x10 <sup>3</sup>		
NO	2HP, 600VAC, 3 phase (DC coil only)	100x10 <sup>3</sup>		
Special Ag Allo	y X (Cd Free), wash tight			
NO	30A, 250VAC, resistive	100x10 <sup>3</sup>		
NO	30A, 400VAC, resistive	100x10 <sup>3</sup>		
NO	20A, 480VAC, resistive	100x10 <sup>3</sup>		
VDE				
AgCdO, flange	e mount relays			
NO	20A, 400VAC	100x10 <sup>3</sup>		
NC	3A, 400VAC	$30x10^3$		
CO	20A NO / 3A NC, 400VAC	30x10 <sup>3</sup>		
AgCdO, PC m	ount relays			
NO	30A, 400VAC	100x10 <sup>3</sup>		
NC	3A, 400VAC	$30x10^3$		
CO	30A NO / 3A NC, 400VAC	30x10 <sup>3</sup>		
Anti-explosion				
NO	30A 250VAC, 25°C	100x10 <sup>3</sup>		
Anti-explosion	, break device			
NO	15A 480VAC	100x10 <sup>3</sup>		

ARI 780-86 Endurance Test (section 6.6):

HVAC Definite Purpose Contactor Standard

Normally Open Contacts

Single Phase/Two Pole (Both poles together switching a single load) 110 LRA, 25.3 FLA, 200K operations (DC Coil)



Single Phase Per Pole (Single load per pole) 110 LRA, 18 FLA, 200K operations (DC Coil). 60 LRA, 14 FLA, 200K operations (AC Coil).

Figure 2

Contact ratings at 25°C (unless otherwise noted) with relay properly vented.
FLA, LRA ratings are compatible with 3.5 ton compressor applications.

Mechanical endurance

10x106 ops. T92 T92H 1x106 ops



Coil Data	
Coil voltage range	5 to 110VDC; 12 to 240VAC
Max. coil power	1.7W; 4.0VA
Max. coil temperature	155°C
Coil insulation system according UL	Class F

Coil ver	Coil versions, DC coil (D type)						
Coil	Rated	Operate	Release	Coil	Rated coil		
code	voltage <sup>2)</sup>	voltage3)	voltage	resistance	power		
	VDC	VDC	VDC	$\Omega \pm 10\%$	W		
5	5	3.75	0.6	14.9			
6	6	4.5	0.6	22			
9	9	6.75	0.9	48			
12	12	9	1.2	86			
18	18	13.5	1.8	197	1.7W/		
22	22	16.5	2.2	294	Min. 0.41W		
24	24	18	2.4	350	hold		
36	36	27	3.6	767			
48	48	36	4.8	1390			
110	110	82.5	11	7255			
120	120	QΩ	12	9517			

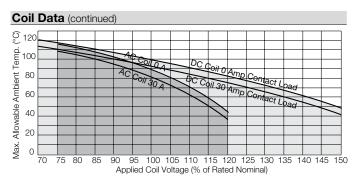
2) For T92H type, after the energization time of 100ms with rated voltage, the coil requires a reduction of the coil voltage to 50% of rated voltage.

Coil versions. AC coil (A type)

COII VE	# 510115, <i>H</i>	C COII (A L)	/pe)			
Coil	Rated	Frequency	Operate	Release	Coil	Rated coil
code	voltage		voltage	voltage	resistance	power
	VAC	Hz	VAC, 60Hz	VAC, 60Hz	z Ω±10%	VA
12	12	60	9.6	1.2	9.1	4
24	24	60	19.2	2.4	36.6	4
110	110	60	88	11	793	4
120	110/120	50/60	96	12	950	4
208	208	60	166.4	20.8	2841	4
240	220/240	50/60	192	24	3800	4
277	250/277	50/60	221.6	27.7	5485	4

Coil versions, AC coil (F type)							
	Coil	Rated	Frequency	Operate	Release	Coil	Rated coil
	code	voltage		voltage	voltage	resistance	power
		VAC	Hz	VAC, 60Hz	VAC, 60Hz	Ω±10%	VA
	12	12	50	9.6	1.2	11.2	3.5
	24	24	50	19.2	2.4	44.4	3.5
	48	48	50	38.4	4.8	179.2	3.5
	240	240	50	192	24	4355	3.5

All figures are given for coil without preenergization, at ambient temperature +23°C. For A type, 110V/120V, 50/60Hz. Signify 50Hz Operation at Nominal 110V, 60 Hz Operation at Nominal 120V.



Note: This chart only apply for T92 standard type. For coil data of T92 Antiexplosion sealed type and T92H type, please contact TE engineering.

#### **Insulation Data**

Initiai dielectric strength	
between open contacts	1500V <sub>rms</sub>
between contact and coil	4000V <sub>rms</sub>
between adjacent contact	2000V <sub>rms</sub>
Initial surge withstand voltage	
between contact and coil	8kV
Initial insulation resistance (@500VDC)	
between insulated elements	1x10 <sup>9</sup> Ω
Clearance/creepage	
between contact and coil	8mm clearance/9.5mm creepage

### Other Data

Packaging/unit

Material compliance: EU RoHS/ELV, China RoHS, REACH, Halogen content refer to the Product Compliance Support Center at www.te.com/customersupport/rohssupport/center

Total to the Fredadt compliance cappert content		
www.te.com/cu	ustomersupport/rohssupportcenter	
Ambient temperature		
DC coil	-55°C to 85°C	
AC coil	-55°C to 65°C	
Category of environmental protection	1	
IEC 61810	RTI - dust protected,	
	RTII - flux proof, RTIII - wash tight	
Vibration resistance (functional)	1.65mm max amplitude, 10-55 Hz	
Shock resistance (functional)	10G for 11msec	
Shock resistance (destructive)	100G	
Terminal type	PCB / Quick Connect / Screw	
Weight	86g	
Resistance to soldering heat (for PCI	3 Terminal)	
IEC 60068-2-20	260°C, 10s	

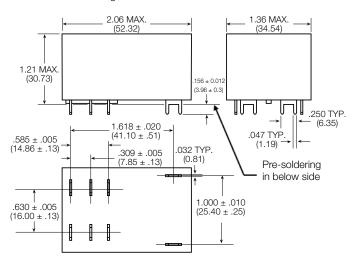
tray/30 pcs., box/120 pcs.

<sup>3)</sup> For Anti-explosion sealed type, the operate voltage is 80% of the rated coil voltage.



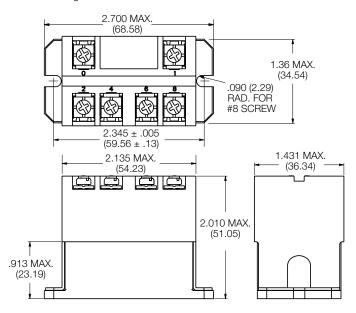
#### **Dimensions**

T92/T92H - Mounting and termination code 1



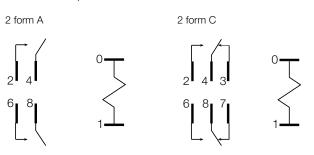
Note: Dimensions of the pins after tin soldering a) +0.3mm for the width and the thickness b) +1.0mm for the length

T92 - Mounting and termination code 5

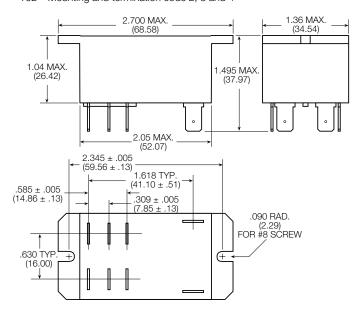


### Terminal assignment

Bottom view on pins



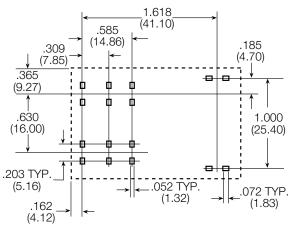
T92 - Mounting and termination code 2, 3 and 4



### **PCB** layout

Bottom view on pins

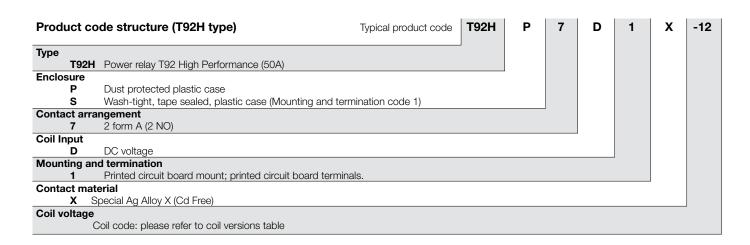
T92/T92H - Mounting and termination code 1



An alternate PC board layout utilizes  $.076 \pm .003$  (1.93  $\pm .076$ ) diameter holes on the same center-to-center spacing shown above. Use of the rectangular holes is recommended for improved solderability.

Only necessary terminals are present on single throw models. Consequently, some holes will be unnecessary for single throw models.





Product code	Enclosure	Contacts	Coil	Mounting	Contact Material	Coil	Part number
T92HP7D1X-12	Plastic dust cover	2 form A, 2 NO	DC	PCB terminals	Special Ag Alloy X (Cd Free)	12VDC	6-1423008-6
T92HP7D1X-24						24VDC	6-1423008-7
T92HP7D1X-48						48VDC	6-1423008-9

Note. This list represents the most common types and does not show all variants covered by this datasheet, other types on request.

### Product code structure (T92 type)

Product code structure			Ту	pical pr	roduct code	T92	S	11	D	2	2	-24	-99
Туре													
T92	Printed circuit board / panel mount po	ower relay	T92										
Enclosure													
Р	Dust protected plastic case												
S	Wash-tight, tape sealed, plastic case ( Wash-tight, glue sealed, plastic case ( Top sealed, not wash-tight, not tape s	Mounting a	nd termination	on code	1, 2 for anti-								
Contact ar	rangement							_					
7	2 form A (2 NO)	<b>11</b> 2 fc	orm C (2 CO	))									
Coil Input			,						-				
Ā	AC voltage, 60Hz or 50/60 Hz (consu	ılt coil versi	ions table)	D	DC voltage	F A	AC volta	age, 50l	Ηz				
Mounting	and termination		,							_			
1	Printed circuit board mount; printed of	circuit board	d terminals.										
2	7 T	Panel mount via flanged cover: .250" (6.35mm) x .032" (.81mm) QC terminal											
3	Panel mount via flanged cover; .187" (4.75mm) x .032" (.81mm) QC terminals for coil and .250" (6.35mm) for contacts												
4	Panel mount via flanged cover, .187" (4.75mm) x .020" (.51mm) QC terminals for coil and .250" (6.35mm) for contacts.												
5	Panel mount via flanged cover, M4 screws w/ captive pressure plates. Requires Enclosure P and Contact arrangement 7.												
*Contact n													
2	AgCdO	<b>4</b> Aas	SnOlnO	Х	Special Ag A	llov X (C	d Free)						
Coil voltage						,(-	,					_	
oo ronag	Coil code: please refer to coil version:	s table											
Customer													
-99		-00	WG version										

<sup>\*</sup>Note. NC contact gold plated



<b>Product Code</b>	Enclosure	Contacts	Coil	Mounting	Contact Material	Coil	Part Number
T92P7A22-24	Plastic dust cover	2 form A, 2 NO	AC	Panel mount + quick connect	AgCdO	24 VAC	6-1393211-0
T92P7A22-120						120 VAC	5-1393211-7
T92P7A22-240						240 VAC	6-1393211-2
T92P7A22-277					4 0 01 0	277 VAC	6-1393211-3
T92P7A24-240					AgSnOlnO	240 VAC	3-1423008-3
T92P7A52-120				Panel mount + screw terminals	AgCdO	120 VAC	1423008-8
T92P7A52-240 T92P7D12-12			DC	PCB terminals		240 VAC 12 VDC	1-1423008-2 6-1393211-5
T92P7D12-12			DC	POB terminals	AgSnOlnO	12 VDC 12 VDC	2-1423008-1
T92P7D12-24					AgCdO	24 VDC	6-1393211-6
T92P7D22-12				Panel mount + quick connect	/ 19000	12VDC	6-1393211-9
T92P7D22-24				Tanormount Fquient Sermiost		24 VDC	7-1393211-1
T92P7D22-48						48 VDC	7-1393211-2
T92P7D24-12					AgSnOlnO	12VDC	2-1423008-2
T92P7D24-24						24 VDC	1423008-9
T92P7D42-24					AgCdO		7-1393211-5
T92P7D52-12				Panel mount + screw terminals		12 VDC	1-1423008-0
T92P7D52-24		0.000		505		24 VDC	1423967-1
T92P11A12-120		2 form C, 2 CO	AC	PCB terminals		120 VAC	3-1393211-8
T92P11A22-12				Panel mount + quick connect		12 VAC 24 VAC	3-1393211-9 4-1393211-3
T92P11A22-24 T92P11A22-120						120 VAC	4-1393211-3
T92P11A22-120						240 VAC	4-1393211-4
T92P11A22-277						277 VAC	4-1393211-6
T92P11A24-240					AgSnOlnO	240 VAC	3-1423008-7
T92P11A42-120					AgCdO	120VAC	4-1393211-8
T92P11D12-12			DC	PCB terminals		12 VDC	5-1393211-0
T92P11D22-12				Panel mount + quick connect			5-1393211-3
T92P11D22-24						24 VDC	5-1393211-4
T92P11D24-12					AgSnOlnO	12 VDC	3-1423008-5
T92P11D24-24						24 VDC	3-1423008-6
T92S7A12-24	Wash tight	2 form A, 2 NO	AC	PCB terminals	AgCdO	24 VAC	9-1393211-8
T92S7A12-120						120 VAC	9-1393211-7
T92S7A12-240 T92S7A22-24	Top sealed			Panel mount + quick connect		240 VAC 24 VAC	9-1393211-9 1393212-4
T92S7A22-24	10p sealed			Parier mount + quick connect		120 VAC	1393212-4
T92S7A22-120						240 VAC	1393212-5
T92S7D12-12	Wash tight		DC	PCB terminals		12 VDC	1393212-8
T92S7D12-24	Tracin agric		20	r ob terminale		24 VDC	1-1393212-0
T92S7D12-48						48 VDC	1-1393212-1
T92S7D12-110						110 VDC	1393212-7
T92S7D14-12					AgSnOlnO	12 VDC	1-1423008-6
T92S7D14-24						24 VDC	1-1423008-8
T92S7D22-12	Top sealed			Panel mount + quick connect	AgCdO	12 VDC	1-1393212-4
T92S7D22-18						18 VDC	1-1393212-5
T92S7D22-24						24 VDC	1-1393212-7
T92S7D22-110	Wash tight	2 form C, 2 CO	AC	PCB terminals		110 VDC 24 VAC	1-1393212-3
T92S11A12-24 T92S11A12-120	vvasii ligiil	2 101111 0, 2 00	AC	POB terminals		120 VAC	8-1393211-1 8-1393211-0
T92S11A12-120						240 VAC	8-1393211-2
T92S11A22-12	Top sealed			Panel mount + quick connect		12 VAC	8-1393211-3
T92S11A22-24	100 000.00			Tanermeant quert connect		24 VAC	8-1393211-6
T92S11A22-120						120 VAC	8-1393211-4
T92S11A22-240						240 VAC	8-1393211-7
T92S11D12-12	Wash tight		DC	PCB terminals		12 VDC	8-1393211-9
T92S11D12-24	ı .					24 VDC	9-1393211-0
T92S11D12-48						48 VDC	9-1393211-1
T92S11D12-110						110 VDC	8-1393211-8
T92S11D22-12	Top sealed			Panel mount + quick connect		12 VDC	9-1393211-3
T92S11D22-24						24 VDC	9-1393211-4
T92P7D12-12-99	Plastic dust cover	2 form A, 2 NO	DC	PCB terminals	AgCdO	12VDC	2-2071223-3
T92S7D1X-12-99	Wash tight			B 1 1 1 1 1 1 1 1 1 1 1 1 1 1 1 1 1 1 1	Special Ag Alloy	12VDC	6-1423008-1
T92S7D2X-12-99	Top Costs IMM(C)		40	Panel mount + quick connect	X (Cd Free)	12VDC	6-1423008-2
T92S7A22-240-00 T92S7D12-12-00	Top Sealed(WG) Wash tight (WG)		AC DC	PCB terminals	AgCdO	240VAC 12VDC	2-2071223-4 1-2071223-7
19201012-12-00	vvasii iigiii (vva)		טט	I OD tellillais		12100	1-201 1220-1

Note. This list represents the most common types and does not show all variants covered by this datasheet, other types on request.