

DIN Rail Mount Screw Terminal Socket Track Mounting System

AL File E59244 **()** File LR35144

Features

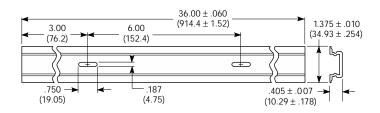
- · Sockets mount on standard 35mm DIN track & P&B "top hat" track.
- Spring loaded integral clip holds sockets securely to the track.
- Small screwdriver can be used to release sockets from track.
- Any available hold-down springs must be ordered separately. See Relay & Socket Usage Chart beginning on page 747.
- · End clips can be used to further stabilize sockets on track.

Location of Socket Dimensions

Typical Relay	Base	Socket Part Number	Page
KRPA (DPDT)	8-pin octal-type	27E891	741
KRPA (3PDT)	11-pin octal-type	27E892	741
KUP	11-blade square	27E893	730
KH, PCL	14-blade square	27E894	712
K10, PCLH	8-blade square	27E895	722
RT (code 1)	5-blade square	RT78624	452
RT (codes 3 & 5)	8-blade square	RT87625	452
MT (DPDT)	8-pin octal-type	MT78755	743
MT (3PDT)	11-pin octal-type	MT78750	743
RM	11-blade square	RM78705	736
PT (DPDT)	8-blade square	PT78702	719
PT (3PDT)	11-blade square	PT78703	719
PT (4PDT)	14-blade square	PT78704	719

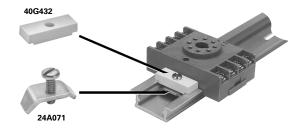
24A110 – DIN Rail Style Mounting Track

24A110 mounting track is designed to accept snap-mount sockets, as well as all other P&B screw terminal sockets. Track is made of lightweight, sturdy extruded aluminum and is shipped in three-foot (914cm) lengths with mounting holes on six-inch (152mm) centers. Track can be cut to shorter lengths or used end-to-end.



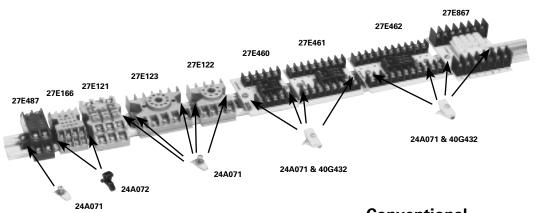
24A071 & 40G432 - End Clip

24A071 steel mounting clip with one #6-32 screw 7/16" (11.1mm) long is used with a 40G432 insulator to prevent sockets from moving sideways or sliding off the end of the track.



Our authorized distributors are more like to stock the items listed below in boldface.

Part Number	Description						
24A110	DIN rail style extruded aluminum mounting track for DIN or standard sockets.						
24A071	Steel mounting clip with one #6-32 screw 7/16" (11.1mm) long. Use with 40G432 below to make end clip.						
40G432	Plastic insulator. Use with 24A071 above to make end clip.						
Dimensions are shown for reference purposes only.	Dimensions are in inches over (millimeters) unless otherwise specified.	Specifications and availability subject to change.	www.tycoelectronics.com Technical support: Refer to inside back cover	74			




Features

•P&B DIN rail track accommodates a variety of sockets and relays. See Relay & Socket Usage Chart beginning on page 747. ·Various clips are available to secure components to track.

Typical Relay	Base	Socket Part Number	Page
K10	8-blade square	27E487	722
КН	14-blade square	27E166	712
KUP (3PDT)	11-blade square	27E121	730
KRPA (3PDT)	11-pin octal-type	27E123	741
KRPA (DPDT)	8-pin octal-type	27E122	741
R10 (DPDT)	10-blade square	27E460	708
R10 (4PDT)	16-blade square	27E461	708
R10 (6PDT)	22-blade square	27E462	708
KUP (4PDT)	14-blade square	27E867	730

Conventional **Screw Terminal Socket Track Mounting Sytem**

Track & Mounting Accessories



Our authorized distributors are more like to stock the items listed below in boldface.

Part Number	Description
24A110	DIN rail style extruded aluminum mounting track 36" (914mm) long with holes on 6.0" (152.4mm) centers. Holes accept #8 screws.
24A071	Steel mounting clip with one #6-32 screw 7/16" (11.1mm) long.
24A072	Plastic twist mounting clip for 27E166, 27E122 and 27E123 sockets. Twist clip into track to hold socket in place, except when used on end of track. Use 24A071 on ends of track to lock first and last socket in place.
40G432	Plastic insulator for track or surface mounting. Use with 27E460, 27E461, 27E462 and 27E867 sockets.

Track Mounting System - Chart below lists typical applications. See Relay & Socket Usage Chart on following pages for more detail.

Socket	Typ. Relay	Com	ponent Hold Down Spring	24A	110 Track Mounting Hardware	Chassis Mounting
27E121	KUP	20C314	Hooks into slots below mounting ears. Two hold downs required per socket.	24A071	36" (914cm) strip will mount 19 sockets.	Two suitable screws on 1.7" (43.2mm) centers.
27E122	KRPA		See Socket Usage Chart.	24A071 24A072	36" (914cm) strip will mount 22 sockets.	Two suitable screws on 1.296" (32.92mm) centers.
27E123	KRPA		See Socket Usage Chart.	24A071 24A072	36" (914cm) strip will mount 15 sockets.	Two suitable screw on 1.296" (32.92mm) or 2.06" (52.3mm) centers.
27E166	KHAU	20C297	Hooks into slots on side of socket body. One hold down required per socket.	24A071	36" (914cm) strip will mount 30 sockets.	Two suitable screws on .94" (23.9mm) centers.
27E460 27E461 27E462	R10	20C249 20C250 20C251	Hooks into slots on side of socket body. One hold down required per socket.	24A071 40G432	36" (914cm) strip will mount 16 27E460, 12 27E461 or 9 27E462 sockets.	Two 40G432 insulators and two suitable screws on 1.8" (45.7mm), 2.125" (53.98mm) or 2.812" (71.42mm) centers.
27E487	K10	20C297	Hooks into slots on side of socket body. One hold down required per socket.	24A071 24A072	36" (914cm) strip will mount 31 sockets. 24A072 can be used on small ear only.	Two suitable screws on 1.143" (29.03mm) centers.
27E867	KUP (4PDT)	20C254	Hooks into slots on side of socket body. One hold down.	24A071 40G432	36" (914cm) strip will mount 13 sockets.	Two 40G432 insulators and two suitable screws on 2.25" (57.15mm) centers.
Dimensions are shown for Dimensions are in inches over					Specifications and ava	ailability www.tycoelectronics.com

(millimeters) unless otherwise specified.

subject to change.

Relay and Socket Usage Chart

Relay and S	ocket Us	age Chart					
		Terminal	Hold-Down		Socket		
Relay	Socket	Туре	Spring	Notes	Page	Comments	
48K (8-pin octal)	27E122 27E891	Screw Screw	—	5	741 741		
48K (11-pin octal)	27E123 27E892	Screw Screw	_	5	741 741		
CB (8-pin octal)	27E122 27E891	Screw Screw	_	5	741 741		
CB (11-pin octal)	27E123 27E892	Screw Screw	—	5	741 741		
CD (8-pin octal)	27E122 27E891	Screw Screw	—	5	741 741		
CD (11-pin octal)	27E123 27E892	Screw Screw	_	5	741 741		
CG (8-pin octal)	27E122 27E891	Screw Screw	_	5	741 741		
CG (11-pin octal)	27E123 27E892	Screw Screw	_	5	741 741		
CH (8-pin octal)	27E122 27E891	Screw Screw	—	5	741 741		
CH (11-pin octal)	27E123 27E892	Screw Screw	—	5	741 741		
CK (8-pin octal)	27E122 27E891	Screw Screw	—	5	741 741		
CK (11-pin octal)	27E123 27E892	Screw Screw	—	5	741 741		
CL-41 & CL-44	27E043	Screw	20C228 or 20C254	_	729	20C228 held in place by socket hold down screw whereas 20C254	
	27E046	PC	20C228 or 20C254	—	729	snaps onto socket. 20C228 held in place by socket hold down screw whereas 20C254 snaps onto socket.	
	27E067	QC & Solder	20C228 or 20C254	—	729	20C228 held in place by socket hold down screw whereas 20C254	
	27E121 27E396 27E893	Screw QC & Solder Screw	20C314 20C254 20C318	 5	730 729 730	snaps onto socket. Use 2 pieces 20C314 per socket.	
CL-51	27E043 27E046 27E067 27E121 27E396 27E893	Solder PC QC & Solder Screw QC & Solder Screw	20C247 20C247 20C247 20C314 20C318	 5	729 729 729 730 729 730	20C247 held in place by socket hold down screw. 20C247 held in place by socket hold down screw. 20C247 held in place by socket hold down screw. Use 2 pieces 20C314 per socket.	
CN1 (8-pin octal)	27E122 27E891	Screw Screw	_	5	741 741		
CNM5 (11-pin octal)	27E123 27E892	Screw Screw	—	5	741 741		
CNS (8-pin octal)	27E122 27E891	Screw Screw	—	5	741 741		
CNS (11-pin octal)	27E123 27E892	Screw Screw	—	5	741 741		
CNT (11-pin octal)	27E123 27E892	Screw Screw	—	5	741 741		
CR (8-pin octal)	27E122 27E891	Screw Screw	—	5	741 741		
CS (8-pin octal)	27E122 27E891	Screw Screw	—	5	741 741		

Note 1: Flange mount sockets pre-assembled on steel mounting plates. Grounding is not recommended for currents of 5 amps AC & above.

Note 2: Listed hold-down springs cannot be used for R10S.

Note 3: On R10L series hold down spring fits to the side of light emitting diode.

Note 4: Use 40G432 insulator or suitable insulator (2 per socket).

Note 5: Snap-mount relay sockets snap onto 24A110 mounting rail without extra hardware.

Note 6: 27E893 cannot be used with KUIP and KUGP series relays.

2/20/0 carnot be used with KOIF and KOOF selles feldy

Dimensions are in inches over (millimeters) unless otherwise specified. Specifications and availability subject to change.

Relay and Socket Usage Chart continued on next page.

Electronics Relay and Socket Usage Chart

Catalog 1308242 Issued 3-03

RELAY SOCKET USAGE CHART

		Terminal	Hold-Down		Socket	
Relay	Socket	Туре	Spring	Notes	Page	Comments
CU-41 & CU-44	27E043	Solder	20C228 or 20C254	—	729	20C228 held in place by socket hold down screw whereas 20C254 snaps onto socket.
	27E046	PC	20C228 or 20C254	—	729	20C228 held in place by socket hold down screw whereas 20C254 snaps onto socket.
	27E067	QC & Solder	20C228 or 20C254	—	729	20C228 held in place by socket hold down screw whereas 20C254 snaps onto socket.
	27E396 27E400	QC & Solder Solder	20C254 20C254	—	729 729	
	27E121	Screw	20C314	_	730	Use 2 pieces 20C314 per socket.
	27E893	Screw	20C318	5	730	
CU-51	27E043	Solder	20C247	_	729	20C247 held in place by socket hold down screw.
	27E046 27E067	PC QC & Solder	20C247 20C247	_	729 729	20C247 held in place by socket hold down screw. 20C247 held in place by socket hold down screw.
	27E121	Screw	20C314	—	730	Use 2 pieces 20C314 per socket.
	27E396 27E893	QC & Solder Screw	20C318	5	729 730	
GP	CR0001	Screw	CR0111 or CR0133	_	920	
0.	CR0002	Screw	CR0111 or CR0133	_	920	
	CR0067 CR0095	Screw Screw	CR0069 CR0070 or CR0155	_	920 920	
IAC & IDC	_	_	_	_	_	Refer to page 1114 for I/O modules mounting board details.
IACM & IDCM	_	_	_	_	_	Refer to page 1122 for Slim Line I/O modules mounting board details.
K10	27E487	Screw	20C426		722	
	27E488	Solder	20C217	—	722	
	27E489 27E895	PC Screw	20C217 20C426	5	722 722	
КВР	27E123	Screw		_	741	
(11-pin octal)	27E892	Screw		5	741	
KH & KHA (type-P,S,U,X)	27E006 27E007	Solder PC	20C217 20C217	_	712 712	
(1)pc-1,0,0,0,	27E023	PC	20C217	_	712	
	27E166 27E894	Screw Screw	20C297 20C426	5	712 712	
KR Sealed	27E122	Screw	200120	0	741	
(8-pin octal)	27E891	Screw	—	5	741	
KR Sealed (11-pin octal)	27E123 27E892	Screw Screw	_	5	741 741	
KRP3-H	27E122	Screw	_	_	741	
(8-pin octal)	27E891	Screw	_	5	741	
KRP & KRPA (8-pin octal)	27E122 27E891	Screw Screw	_	5	741 741	
KRP & KRPA (11-pin octal)	27E123 27E892	Screw Screw	_	5	741 741	
KUEP,	27E043	Solder	20C228 or 20C254	—	729	20C228 held in place by socket hold down screw whereas 20C254
KUGP, KUIP, KUMP & KUP [1-3 poles	27E046	PC	20C228 or 20C254	_	729	snaps onto socket. 20C228 held in place by socket hold down screw whereas 20C254 snaps onto socket.
with .187" (4.75mm) QC]	27E067	QC & Solder	20C228 or 20C254	—	729	20C228 held in place by socket hold down screw whereas 20C254 snaps onto socket.
(27E121	Screw	20C314	—	730	Use 2 pieces 20C314 per socket.
	27E396 27E400	QC & Solder Solder	20C254 20C254	_	729 729	
	27E893	Screw	20C318	5, 6	730	
KUL	27E043	Solder	20C247	_	729	20C247 held in place by socket hold down screw.
with .187" (4.75mm) QC]	27E046 27E067	PC QC & Solder	20C247 20C247	_	729 729	20C247 held in place by socket hold down screw. 20C247 held in place by socket hold down screw.
(4.751111) (20]	27E121	Screw	20C247 20C314	_	730	Use 2 pieces 20C314 per socket.
	27E396 27E893	QC & Solder Screw	20C318	5	729 730	
	212073	301000	200310	5	/ 50	

Note 1: Flange mount sockets pre-assembled on steel mounting plates. Grounding is not recommended for currents of 5 amps AC & above.

Note 2: Listed hold-down springs cannot be used for R10S.

Note 3: On R10L series hold down spring fits to the side of light emitting diode.

Note 4: Use 40G432 insulator or suitable insulator (2 per socket).

Note 5: Snap-mount relay sockets snap onto 24A110 mounting rail without extra hardware.

Note 6: 27E893 cannot be used with KUIP and KUGP series relays.

Dimensions are shown for reference purposes only.

Dimensions are in inches over (millimeters) unless otherwise specified. Specifications and availability subject to change.

Relay and Socket Usage Chart continued on next page.

www.tycoelectronics.com Technical support: Refer to inside back cover.

Catalog 1308242 Issued 3-03

Relay S	Socket	Terminal Type	Hold-Down Spring	Notes	Socket Page	Comments
	27E415	QC & Solder	20C228 or 20C254		101	20C228 held in place by socket hold down screw whereas 20C254
4 pole	27E419	PC	20C228 or 20C254	_	101	snaps onto socket. 20C228 held in place by socket hold down screw whereas 20C254 snaps onto socket.
	27E867	Screw	20C254	4	101	Shaps onto socket.
	27E006	Solder	_	_	712	
	27E007 27E023	PC PC	_	—	712 712	
	27E166	Screw	_	_	712	
	27E894	Screw	_	5	712	
	ЛТ78750	Screw	MT28800	—	743	For relays with 11-pin bases.
	ИТ78755 ИТ78740	Screw Screw	MT28800 MT28800	_	743 744	For relays with 8-pin bases. For relays with 11-pin bases. Will accommodate function modules.
	ЛТ78745	Screw	MT28800	_	744	For relays with 8-pin bases. Will accommodate function modules.
	CR0001	Screw	CR0111 or CR0133	_	920	
	CR0002	Screw	CR0111 or CR0133	—	920	
	CR0067 CR0095	Screw Screw	CR0069 CR0070 or CR0155	_	920 920	
DAC & ODC	_	_	_	_	_	Refer to page 1114 for I/O module mounting board details.
DACM & ODCM	_	_	_	_	_	Refer to page 1122 for Slim Line I/O modules mounting board details.
DRWH 2	27E1064	PC	_	_	439	
PCE 2	27E1064	PC	_	_	437	
	27E006	Solder	_	_	719	Will accommodate 2- or 4-pole models.
	27E220	PC	—	_	719	For use with 2-pole models.
	27E023 27E894	PC Screw	_	5	719 719	For use with 4-pole models. Will accommodate 2- or 4-pole models.
	PT78700	Screw	_	5	719	Will accommodate 2- or 4-pole models.
	PT78702	Screw	—	5	719	For 2-pole relays. Will accommodate function modules.
	PT78703 PT78704	Screw Screw	_	5 5	719 719	For 3-pole relays. Will accommodate function modules. For 4-pole relays. Will accommodate function modules.
R10, R10L &	27E125	Solder	20C249	2, 3	707	Tin plated terminals with grounding strip.
	27E162	Solder	20C249	2, 3	707	Tin plated terminals no grounding provision.
	27E128	PC Stag. Solder	20C249 or 20C259	2,3	707 707	Tin plated terminals with grounding strip.
	27E446 27E193	PC Stag.	20C249 20C249 or 20C259	1, 2, 3 2, 3	707	Tin plated terminals with grounding strip. Tin plated terminals with grounding terminals.
	27E212	PC Stag.	20C249 or 20C259	2, 3	707	Tin plated terminals no grounding provision.
	27E342	PC In-Line Solder/Bkt. Mt.	20C249 or 20C259	2,3	707 708	Tin plated terminals no grounding provision.
	27E317 27E460	Solder/BKL IVIL	. 20C249 20C249 or 20C259	2, 3 2, 3, 4	708	Tin plated terminals with grounding strip. Tin plated terminals no grounding provision.
R10, R10L & 2	27E126	Solder	20C250	2, 3	707	Tin plated terminals with grounding strip.
	27E163	Solder	20C250	2, 3	707	Tin plated terminals no grounding provision.
	27E129 27E194	PC Stag. PC Stag.	20C250 20C250 or 20C259	2, 3 2, 3	707 707	Tin plated terminals with grounding strip. Tin plated terminals with grounding terminal.
	27E213	PC Stag.	20C250 or 20C259	2, 3	707	Tin plated terminals with grounding provision.
	27E629 27E461	PC In-Line Screw	20C250 or 20C259 20C250 or 20C259	2,3	707 708	Tin plated terminals no grounding provision.
	27E401 27E127		20C250 01 20C259	2, 3, 4	708	Tin plated terminals no grounding provision.
	27E127 27E130	Solder PC Stag.	20C251 20C251 or 20C259	3 3	707	Tin plated terminals with grounding strip. Tin plated terminals with grounding strip.
	27E630	PC In-Line	20C251 or 20C259	3	707	Tin plated terminals no ground provision.
	27E462	Screw	20C251 or 20C259	3, 4	708	Tin plated terminals no grounding provision.
	2M78700 2M78701	QC Solder	RM28802 RM28802	_	736 736	
	2M78702	PC	RM28802	_	736	
	RM78705	Screw	_	5	736	
	RP78601	PC	RP16041	_	450	Use with Code 1.
	RP78602 RT78624	PC Screw	RP16041 RT16016	5	450 450	Use with Codes 3 & 5. Use with Code 1.
	RT78625	Screw	RT16016	5	450	Use with Codes 3 & 5.
F	RT78626	Screw	RT16016	5	450	Use with Codes 3 & 5.

Flange mount sockets pre-assembled on steel mounting plates. Grounding is not recommended for currents of 5 amps AC & above. Note 1:

Note 2: Listed hold-down springs cannot be used for R10S.

On R10L series hold down spring fits to the side of light emitting diode. Note 3:

Note 4: Use 40G432 insulator or suitable insulator (2 per socket).

Note 5: Snap-mount relay sockets snap onto 24A110 mounting rail without extra hardware.

27E893 cannot be used with KUIP and KUGP series relays. Note 6:

Dimensions are shown for reference purposes only.

Dimensions are in inches over (millimeters) unless otherwise specified.

Specifications and availability subject to change.

Relay and Socket Usage Chart continued on next page.

www.tycoelectronics.com Technical support: Refer to inside back cover. 751

Electronics **Relay and Socket Usage Chart**

RELAY SOCKET USAGE CHART

		•				
<u>.</u> .		Terminal	Hold-Down		Socket	
Relay	Socket	Туре	Spring	Notes	Page	Comments
S89R11APP & S89R11DPP (8-pin octal)	27E122 27E891	Screw Screw	_	5	741 741	
SCB, SCC, SCE (8-pin octal)	27E122 27E891	Screw Screw	—	5	741 741	
SCB, SCC, SCE (11-pin octal)	27E123 27E892	Screw Screw	_	5	741 741	
SCF	BCSF11SC	Screw	—	—	1218	
SDAS-01	27E043 27E046 27E067 27E121 27E396 27E893	Solder PC QC & Solder Screw QC & Solder Screw	 20C314 	 5	729 729 729 730 729 730	Use 2 pieces 20C314 per socket.
SRC	27E122 27E891	Screw Screw	_	5	741 741	
SRUDH	27E1064	PC	20C430	—	443	
SRUUH	27E1064	PC	20C430	—	445	
SSC, SST (8-pin octal)	27E122 27E891	Screw Screw	—	5	741 741	
SSC, SST (11-pin octal)	27E123 27E892	Screw Screw	—	5	741 741	
STA	27E043 27E046 27E067 27E121 27E396 27E893	Solder PC QC & Solder Screw QC & Solder Screw	 	 5	729 729 729 730 729 730	
T7C	27E1064	PC	20C430	—	441	
T7N	27E1064	PC	—	—	435	
TR	CR0001 CR0002 CR0067 CR0095	Screw Screw Screw Screw	CR0111 or CR0133 CR0111 or CR0133 CR0069 CR0070 or CR0155	_	920 920 920 920	
V23047	RP78602 RT78625 RT78626	PC Screw Screw	 RP16104 RP16104	5 5	605 605 605	Accommodates function modules. Accommodates function modules.

Flange mount sockets pre-assembled on steel mounting plates. Grounding is not recommended for currents of 5 amps AC & above. Note 1:

Note 2: Listed hold-down springs cannot be used for R10S.

On R10L series hold down spring fits to the side of light emitting diode. Note 3:

Note 4: Use 40G432 insulator or suitable insulator (2 per socket).

Note 5: Snap-mount relay sockets snap onto 24A110 mounting rail without extra hardware.

27E893 cannot be used with KUIP and KUGP series relays. Note 6:

Dimensions are shown for reference purposes only.

Dimensions are in inches over (millimeters) unless otherwise specified.

Specifications and availability subject to change.