

2

		REVISIONS			
Ρ	LTR	DESCRIPTION	DATE	DWN	APVD
	A	RELEASED FOR MASS PRODUCTION	23APR2019	ТХ	SH
	A 1	REVISED PER ECO-20-001509	20DEC2019	JY/IT	SH
	A2	ADDED NEW DASH -7	22DEC2020	AJ	SZ
	B 2	REVISED PER ECN-22-152753	09MAY2022	ES	SZ

MATERAIL :CAGE :0.4MM THICK NICKEL SILVER ALLOY; EMI SPRING: COPPER ALLOY; HEAT SINK CLIP: STAINLESS STEEL; HEAT SINK:ALUMINUM ALLOY; RECEPTACLE COVER:ZINC ALLOY;

FINISH: EMI SPRING :1.27um NICKEL PALTING OVER ALL; HEAT SINK:BLACK ANODIZED COATING; RECEPTACLE COVER: 1.27um MIN NICKEL PLATING OVER COPPER PLATING; HEAT SINK CLIP:PASSIVATE;

3. MATES WITH CFP MSA COMPLIANT TRANSCIVERS.

A DATUM AND BASIC DIMENSION ESTABLISHED BY CUSTOMER.

- 5. MINIMUM PC BOARD THICKNESS: SIGLE SIDE APPLICATIONS 2.0MM MIN. BELLY TO BELLY APPLICATION: 3.0MM MIN
- 6 PADS AND VIAS CHASSIS GROUND;

REFFERENCE APPLICATION SOEC 114-32146 FOR RECOMMENDED DRILL HOLE DIAMETER AND PLATING THICKNESS.

A DATE CODE LOCATED AT APPROXIMATE AREA AS SHOWN.

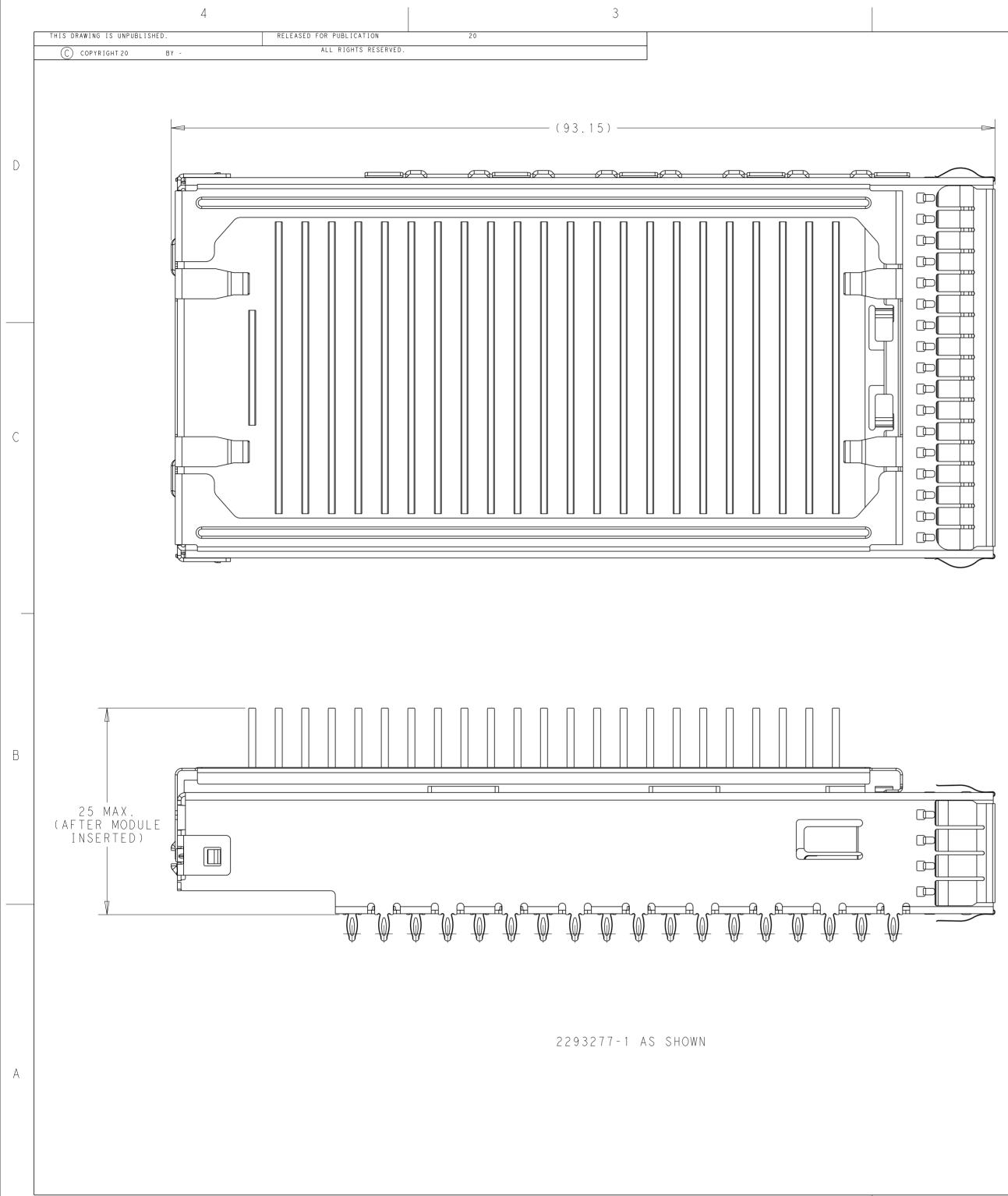
🤌 PACKAGED AS A KIT

-	-	-	-	-	-	2288220-1	HEAT SINK CLIP	4
2	2	2	2	2	2	2292789-1	SCREW	3
	1	1	1	1	1	2274846-1	RECEPTACLE COVER ASSEMBLY	2
-	-	-	-	-	-	2274843-3	CAGE ASSEMBLY WITH MYLAR TAPE,CFP2 1X1	
	-	-	_	-	-	1 - 2 2 9 3 2 7 7 - 1	CAGE ASSEMBLY WITH H/S,CFP2 1X1	
	-	-	-	_	-	1-2293277-0	CAGE ASSEMBLY WITH H/S,CFP2 1X1	
	-	-	_	-	-	2293277-9	CAGE ASSEMBLY WITH H/S,CFP2 1X1	
	1	-	-	-	-	2293277-8	CAGE ASSEMBLY WITH H/S,CFP2 1X1	1
-	-	1	-	-	-	2293277-7	CAGE ASSEMBLY WITH H/S,CFP2 1X1	
-	-	-	1	-	-	2293277-6	CAGE ASSEMBLY WITH H/S,CFP2 1X1	
	-	-	-	1	-	2293277-2	CAGE ASSEMBLY WITH H/S,CFP2 1X1	
-	-	-	-	-	1	2293277-1	CAGE ASSEMBLY WITH H/S,CFP2 1X1	
6	- 5	- 4	- 3	- 2	- 1	PAR NUMBER	DESCRIPTION	ITEM
		ТН	IS DRAWING	G IS A COI	NTROLLED	DOCUMENT. DWN ANDY.) CHK	TE Connecti	v i † y
			DIMENSION MM	0	PLC ± PLC ± PLC ±	0 0F	PRESS FIT 32103 (CAGE HS HS CLIP COVER SCRE	[W)
		MATE	rial SEE NOT	4 A F	PLC ± NGLES INISH	0.05	<u>32146</u> - <u>A</u> 2 - <u>Cage code</u> <u>drawing no</u> <u>C</u> =2274842	RESTRICTED TO -
		`	-		JLL I		R DRAWING SCALE SHEET 1	of 13 Rev B2

В

А

С



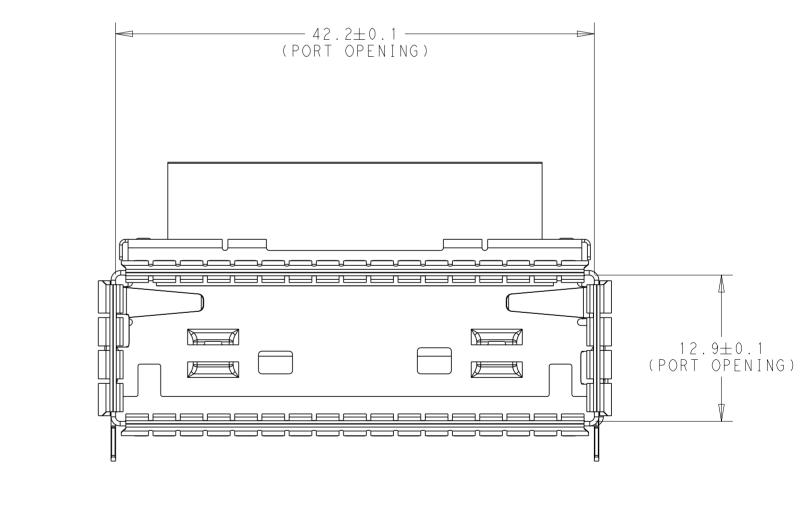
$\sim$	
2	
L	

REVISIONS

P	LTR	DESCRIPTION	DATE	DWN	APVD
	-	SEE SHEET 1	-	-	-

1

D

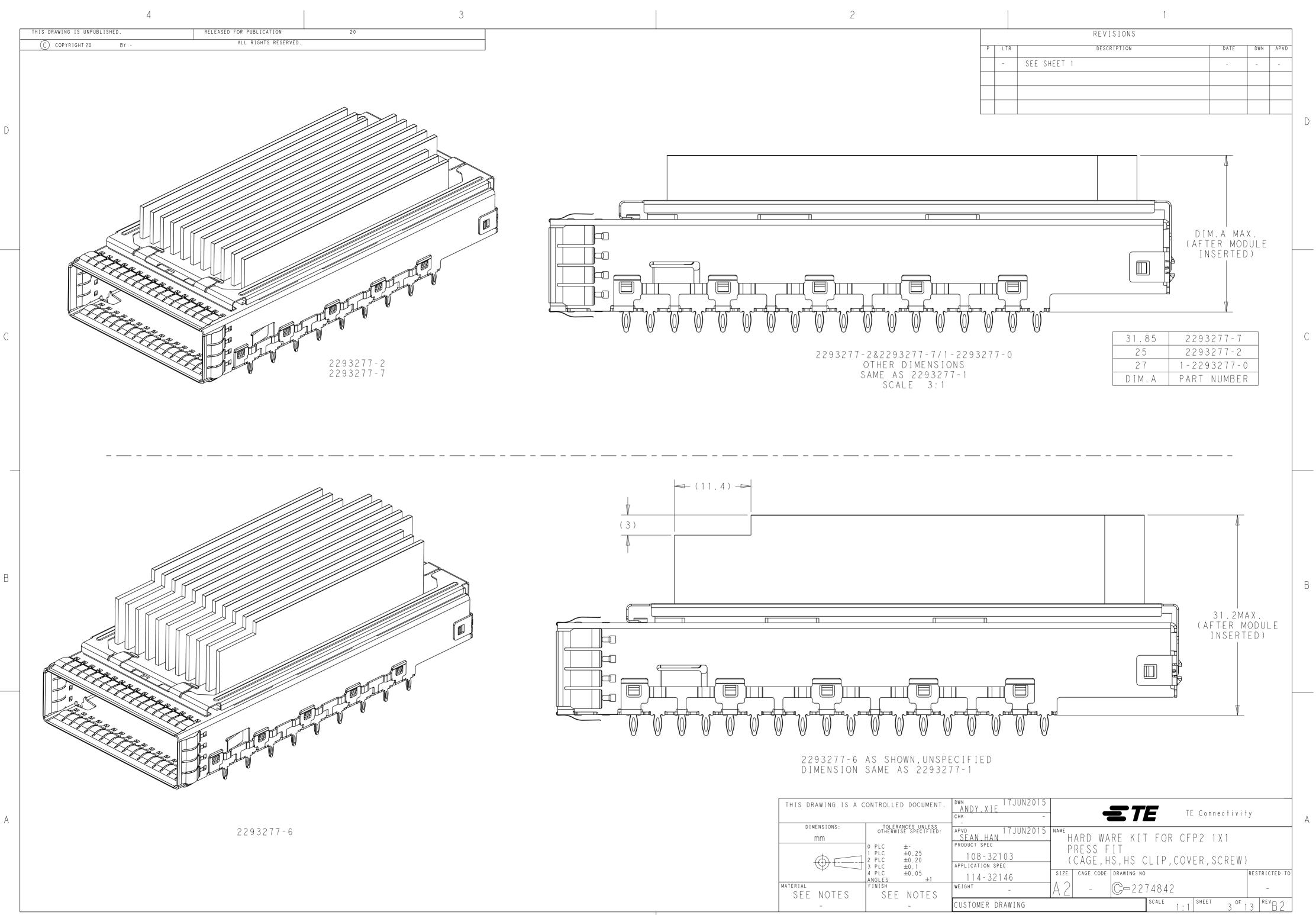


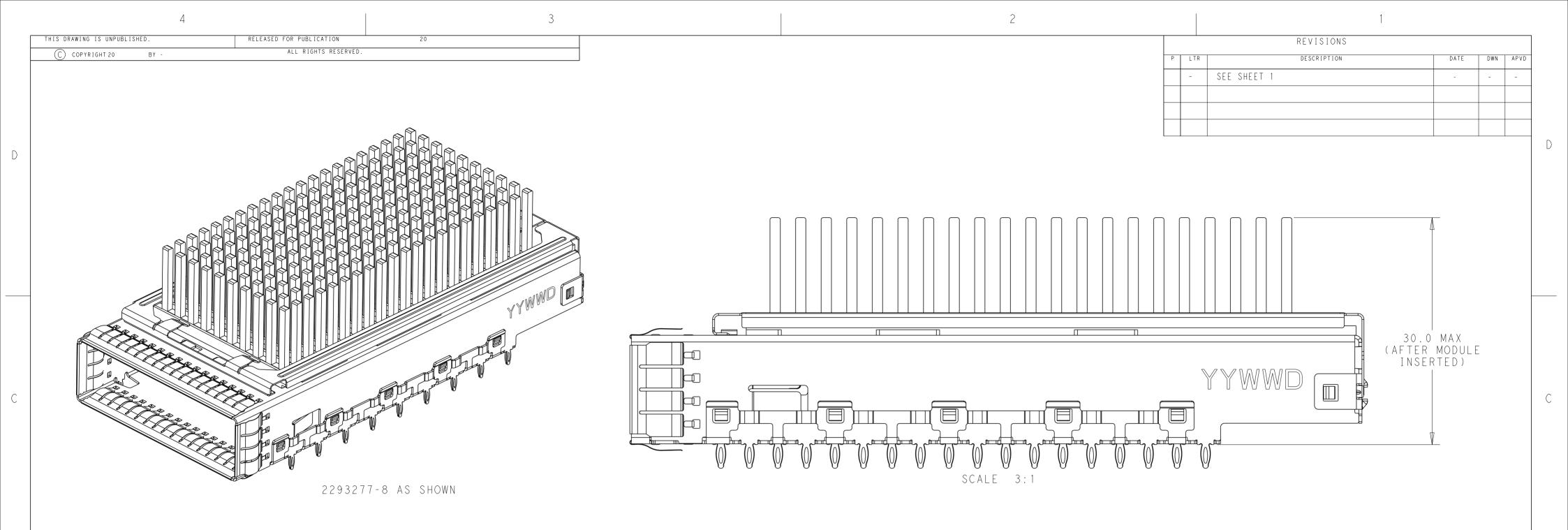
	THIS DRAWING IS A C	ONTROLLED DOCUMENT.	DWN 17JUN2015 ANDY.XIE снк -	TE Connectivity
	DIMENSIONS: MM	TOLERANCES UNLESS OTHERWISE SPECIFIED:	apvd 17JUN2015 SEAN, HAN	NAME HARD WARE KIT FOR CFP2 1X1
		0 PLC ±- 1 PLC ±0.25 2 PLC ±0.20 3 PLC ±0.1	PRODUCT SPEC 108-32103 APPLICATION SPEC	PRESS FIT (CAGE,HS,HS CLIP,COVER,SCREW)
	Ŧ –	4 PLC ±0.05 ANGLES ±1	114-32146	SIZE CAGE CODE DRAWING NO RESTRICTED TO
N	SEE NOTES	FINISH SEE NOTES	WEIGHT _	A 2 - C=2274842 -
	-	-	CUSTOMER DRAWING	SCALE 1:1 SHEET 2 OF 13 REV B 2

С



А



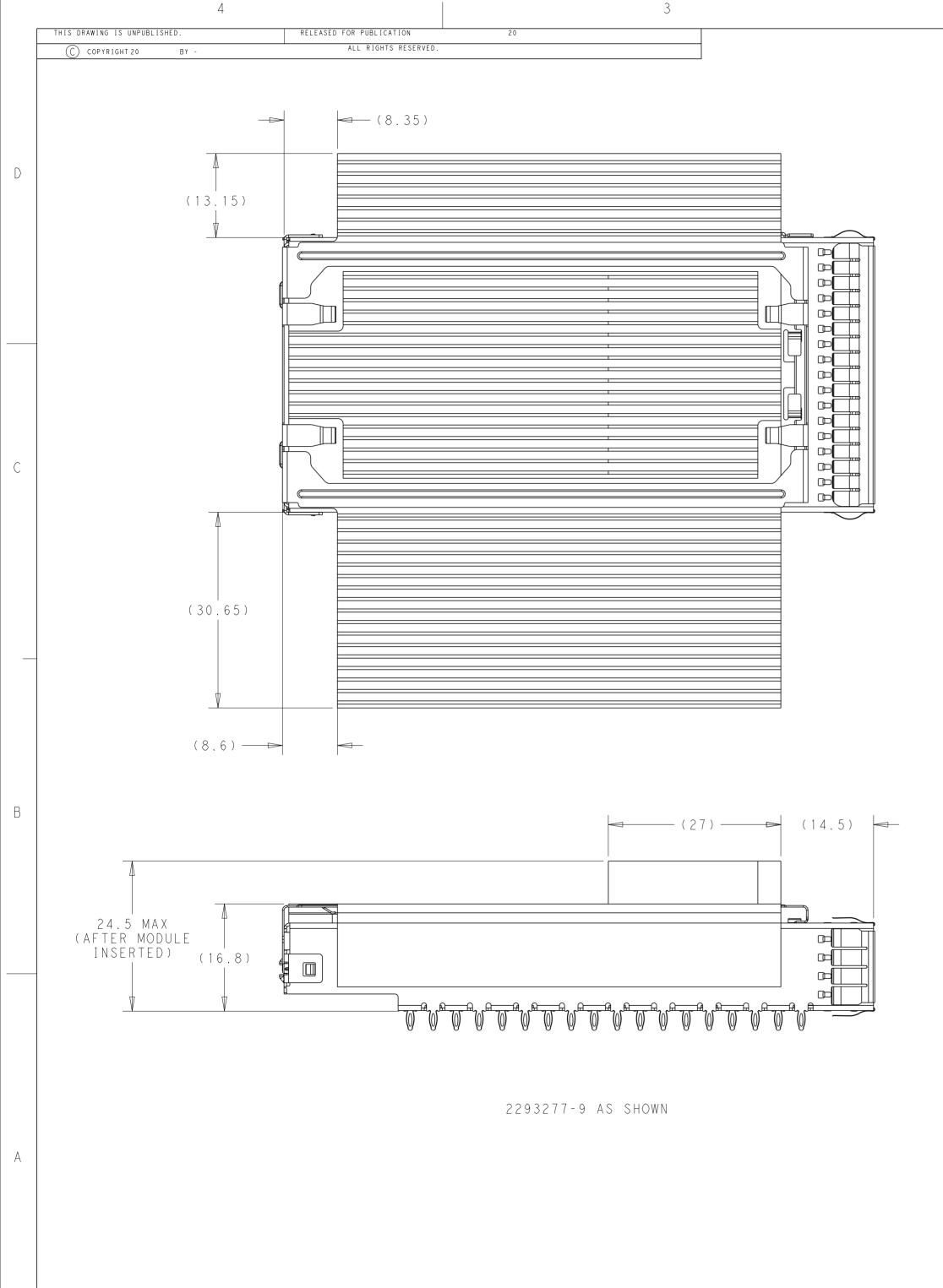


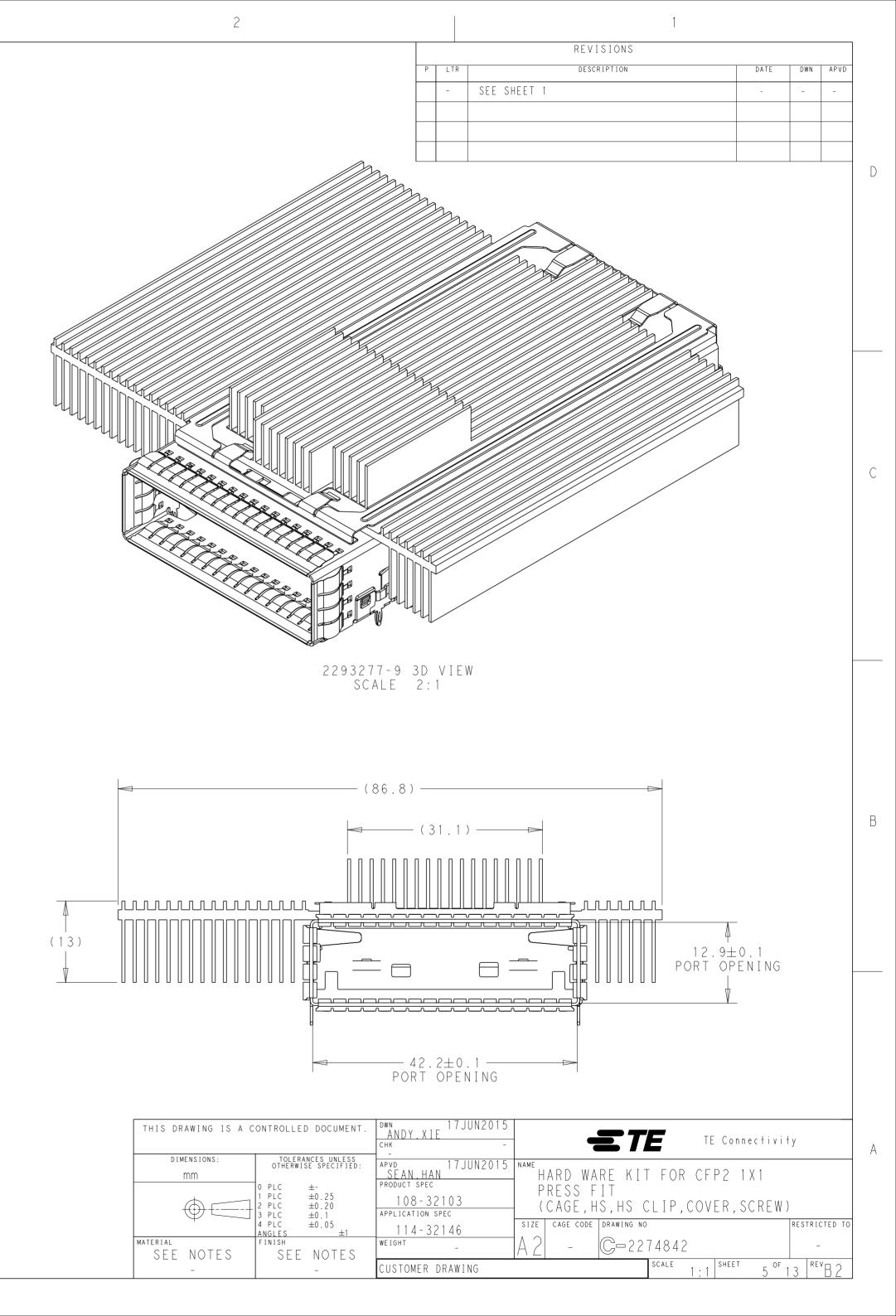
В

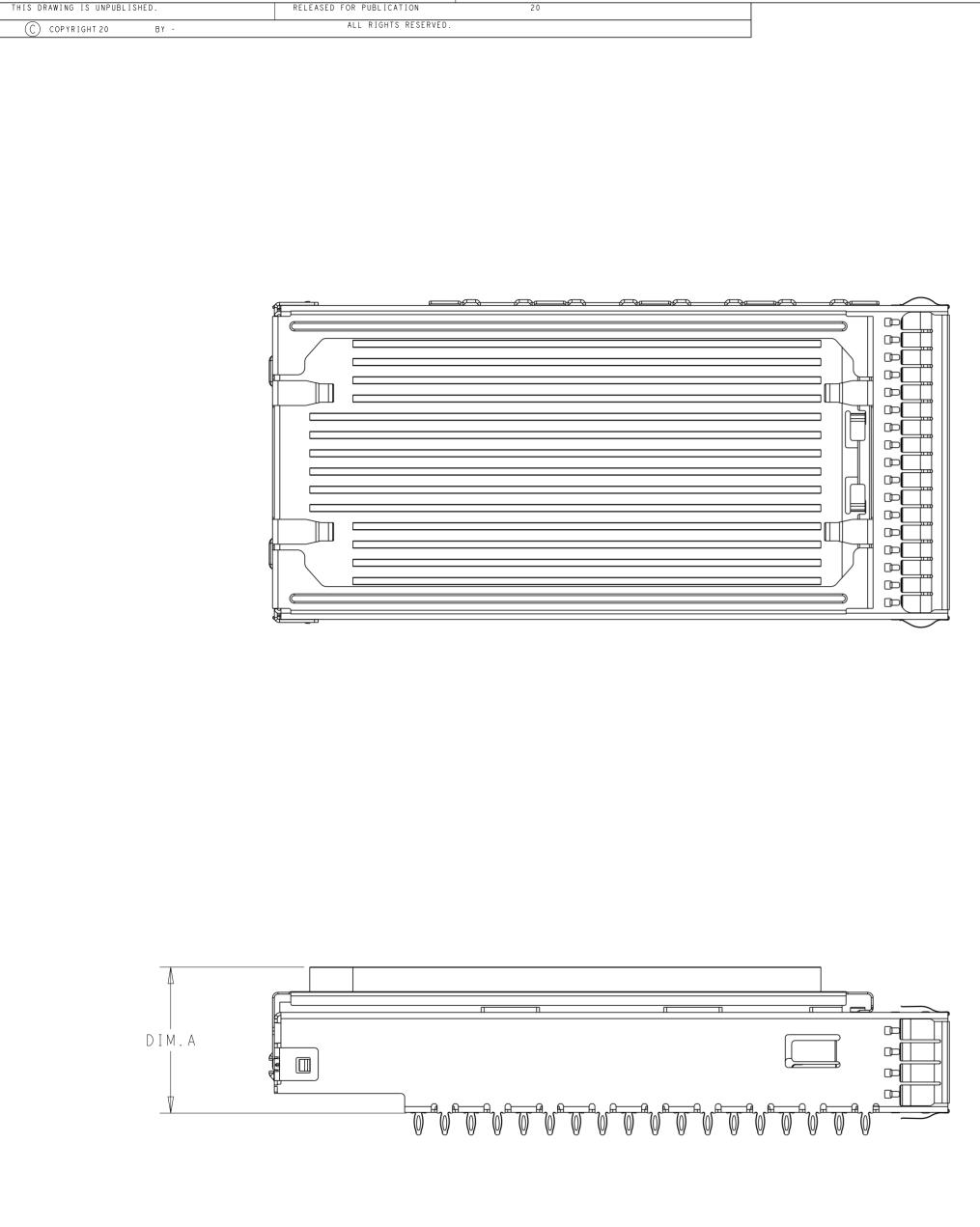
А

THIS DRAWING IS A C	ONTROLLED DOCUMENT.	DWN 17JUN2015 ANDY.XIE снк -	TE Connectivity	
DIMENSIONS:	TOLERANCES UNLESS OTHERWISE SPECIFIED:	APVD 17JUN2015 SEAN HAN	HARD WARE KIT FOR CFP2 1X1	
	0 PLC ±- 1 PLC ±0.25 2 PLC ±0.20 3 PLC ±0.1	PRODUCT SPEC 108-32103 APPLICATION SPEC	PRESS FIT (CAGE, HS, HS CLIP, COVER, SCREW)	
T T	4 PLC ±0.05 ANGLES ±1	114-32146	SIZE CAGE CODE DRAWING NO RESTRICTE	ED TO
MATERIAL SEE NOTES	FINISH SEE NOTES	WEIGHT _	A2 - C-2274842 -	
-	-	CUSTOMER DRAWING	SCALE 1:1 SHEET 4 13 REVB	32

А







1-2293277-1 AS SHOWN

3

AFTER MODULE INSERTED	21.35 MAX.
BEFORE MODULE INSERTED	20.00±0.25
DESCRIPTION	DIM.A

4

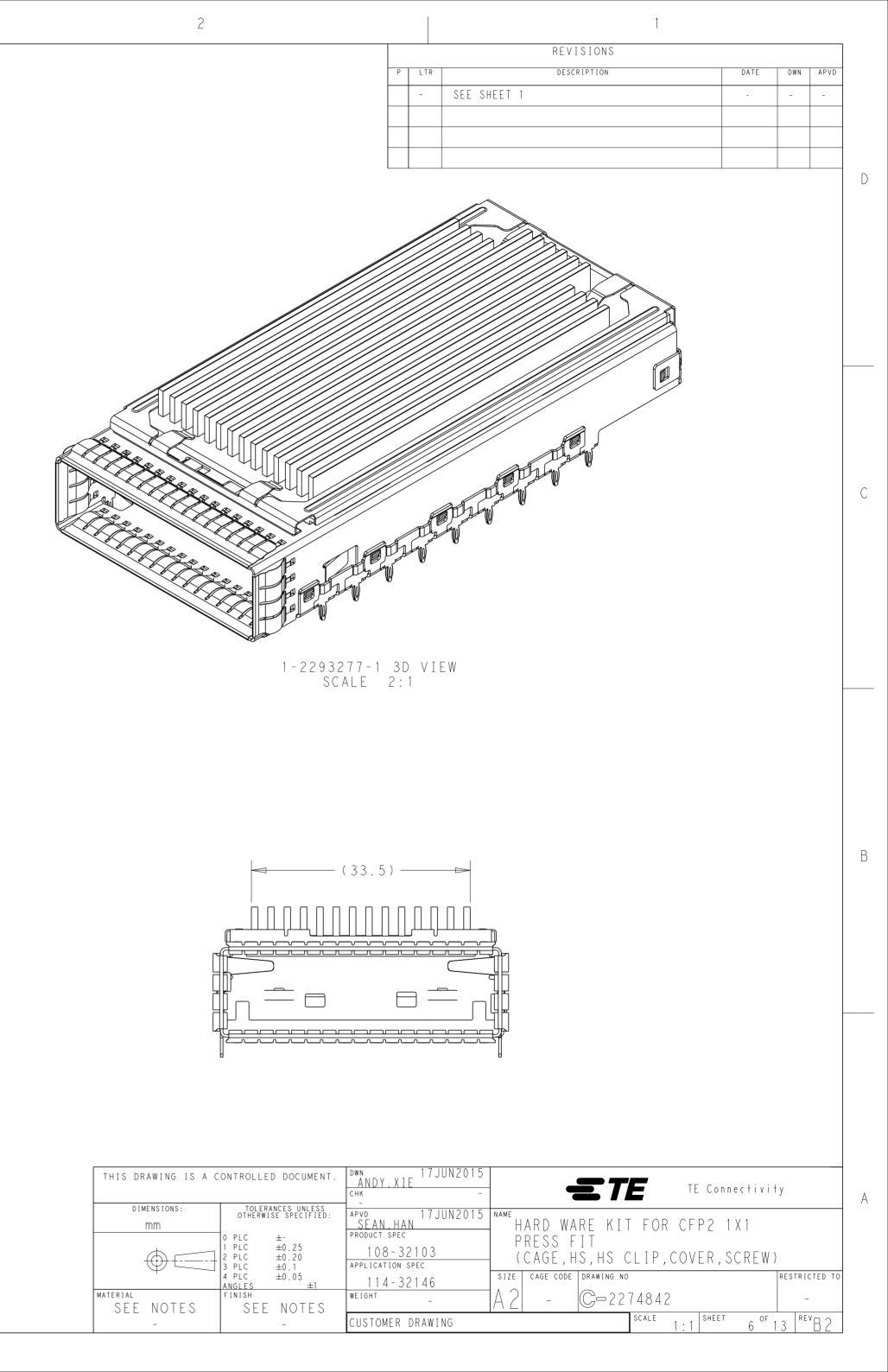
D

С

В

А

1471-9 (3/13)



		4		3	
	THIS DRAWING IS UNPUBLISHED.	RELEASED FOR PUBLICATION ALL RIGHTS RESERVE	20 D.		
D					
С					
			a contraction of the second se		
	-			YYWW	2
				W W W	
В					
D					
				SCALE 2:1	
			1 - 2 2 7 4 8 4 2 - 1	AS SHOWN	
A					

	$\sim$	
	2	
- 1	(	

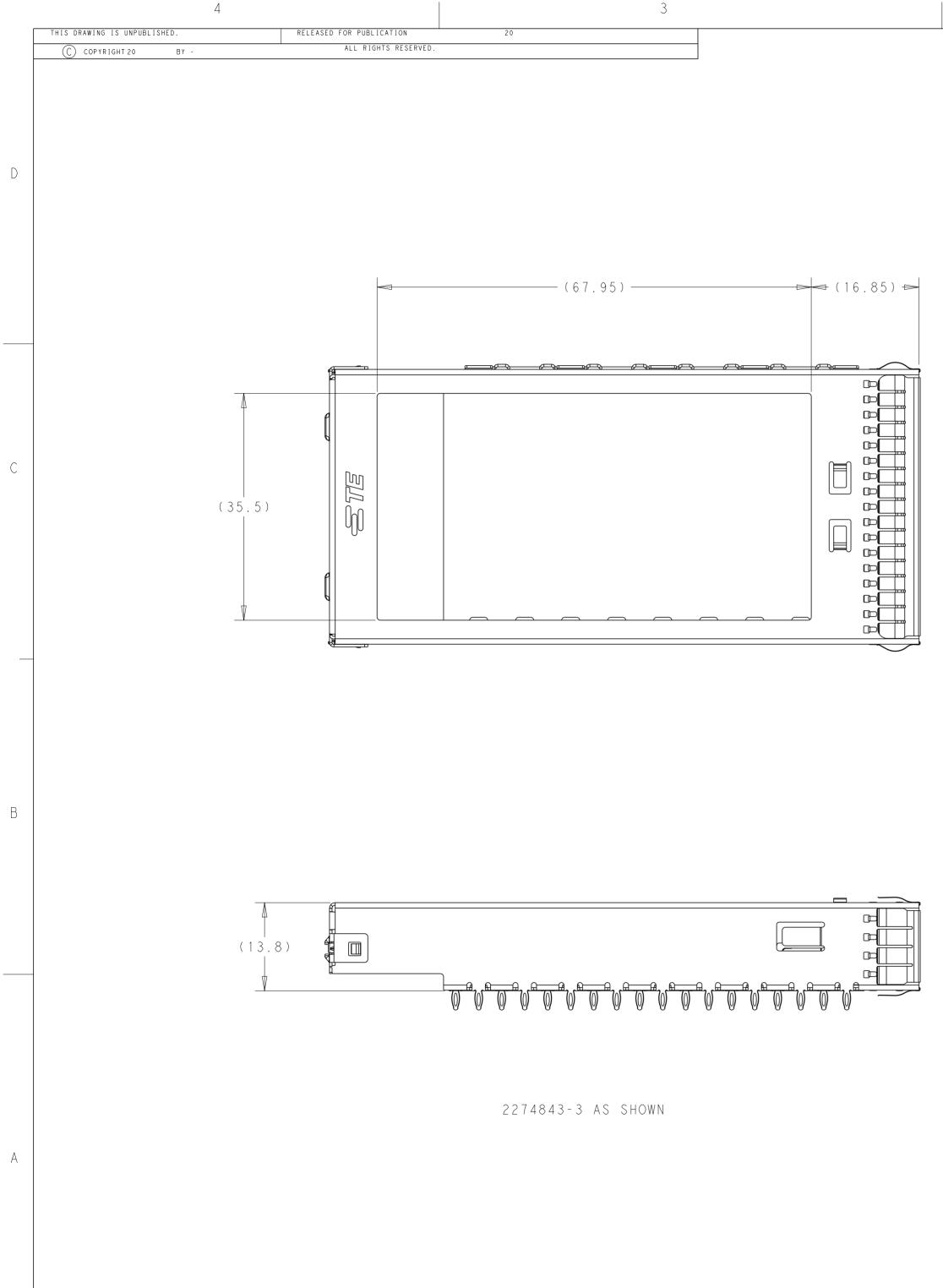
REVISIONS

		NEVISIONS			
Ρ	LTR	DESCRIPTION	DATE	DWN	APVD
	-	SEE SHEET 1	-	-	-

В

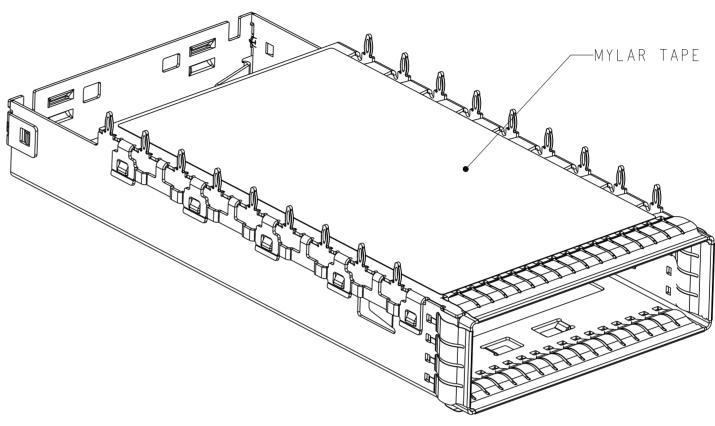
THIS DRAWING IS A CONTROLLED DOCUMENT. ANDY.XIE CHK -**-E TE** TE Connectivity TOLERANCES UNLESS OTHERWISE SPECIFIED: DIMENSIONS: APVD 17JUN2015 NAME SEAN.HAN PRODUCT SPEC HARD WARE KIT FOR CFP2 1X1 PRESS FIT (CAGE,HS,HS CLIP,COVER,SCREW) mm 0 PLC ±-1 PLC ±0.25 2 PLC ±0.20 3 PLC ±0.1 4 PLC ±0.05 ANGLES ±1 FINISH SEE NOTES 108-32103 APPLICATION SPEC ÐE SIZE CAGE CODE DRAWING NO RESTRICTED TO 114-32146 SEE NOTES G=2274842 WEIGHT --scale 1:1 sheet 7 of 13 rev B2 CUSTOMER DRAWING --

А

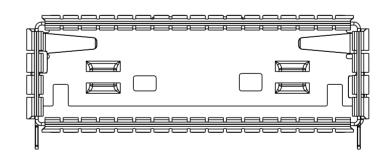


2

			1	
			REVISIONS	
ł	Ρ	LTR	DESCRIPTION	DATE DWN APVE
ľ		-	SEE SHEET 1	



2274843-3 3D VIEW SCALE 2:1



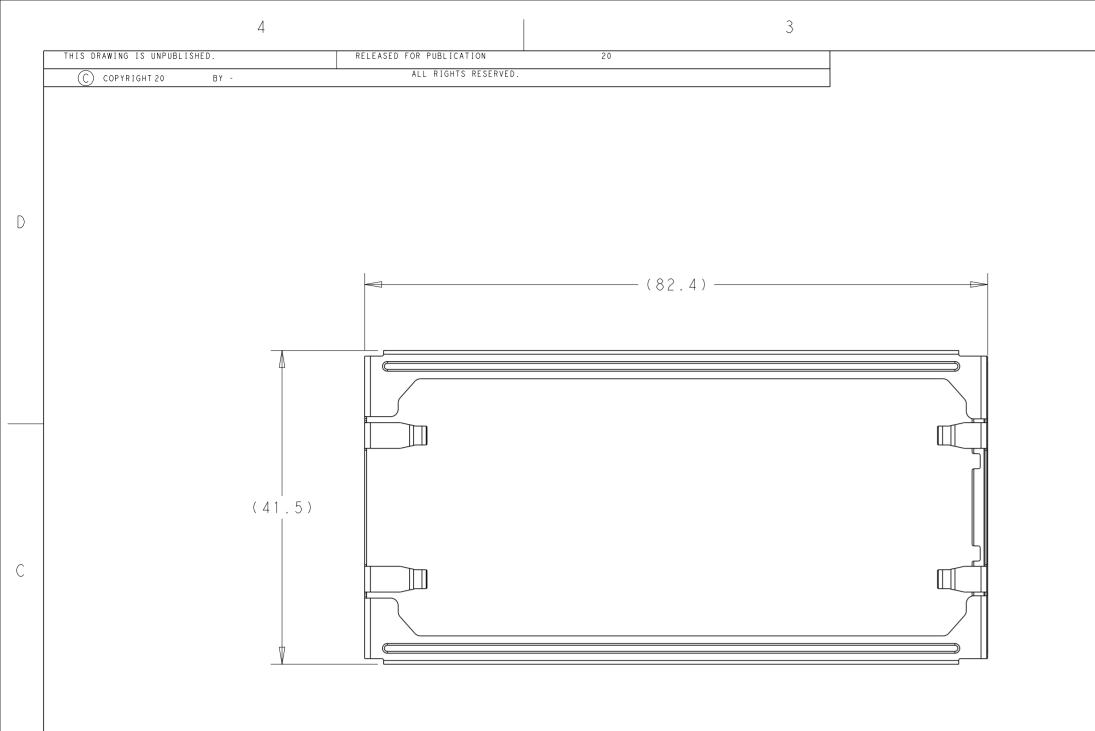
TH	HIS DRAWING IS A C	ONTROLLED DOCUMENT.	DWN 17JUN2015 ANDY.XIE снк -	TE Connectivity
	DIMENSIONS: MM	TOLERANCES     UNLESS       OTHERWISE     SPECIFIED:       0     PLC     ±-       1     PLC     ±0.25       2     PLC     ±0.20       3     PLC     ±0.1	APVD 17JUN2015 SEAN.HAN PRODUCT SPEC 108-32103 APPLICATION SPEC	HARD WARE KIT FOR CFP2 1X1 PRESS FIT (CAGE,HS,HS CLIP,COVER,SCREW)
	erial SEE NOTES	4 PLC ±0.05 ANGLES ±1 FINISH SEE NOTES	114-32146 Weight _	A 2 - C=2274842 -
	-	-	CUSTOMER DRAWING	SCALE 1:1 SHEET 8 OF 13 REV B 2

В

А

D

С





2288220-1 AS SHOWN

В

А

$\sim$	
/	
L	

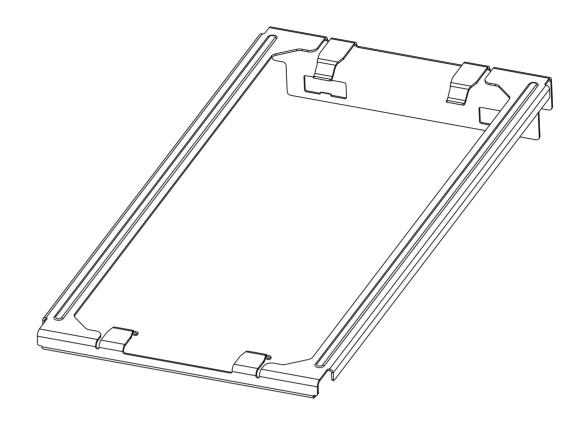
REVISIONS

	REVISIONS				
Ρ	LTR	DESCRIPTION	DATE	DWN	APVD
	-	SEE SHEET 1	-	-	-

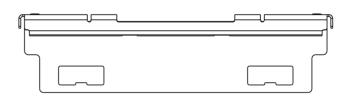
1

D

С

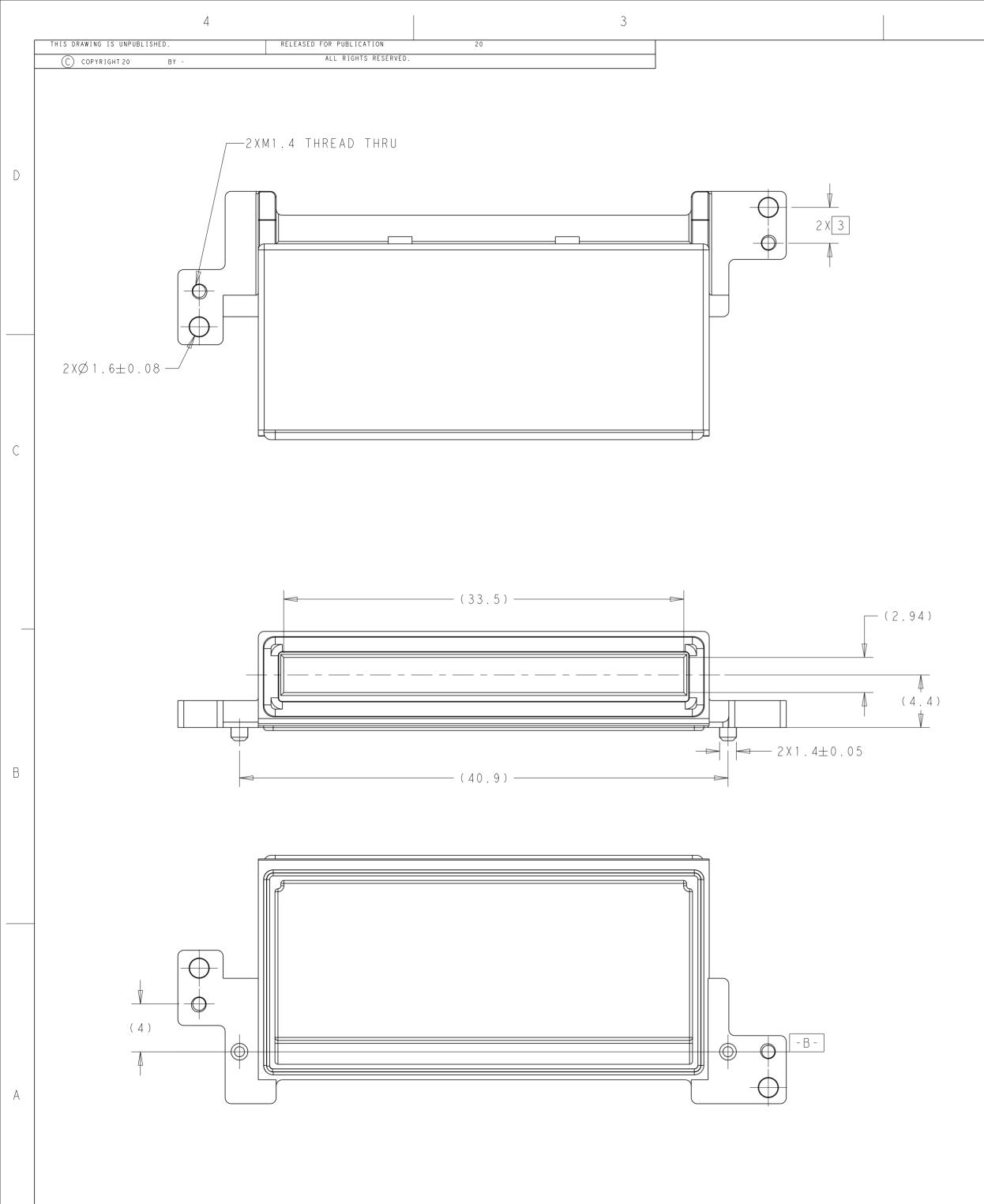


2288220-1 3D VIEW SCALE 2:1



THIS DRAWING IS	A CONTROLLED DOCUMENT.	dwn 17JUN2015 ANDY.XIE -	TE Connectivity
	TOLERANCES UNLESS OTHERWISE SPECIFIED:       0     PLC     ±-       1     PLC     ±0.25       2     PLC     ±0.20       3     PLC     ±0.1	APVD 17JUN2015 SEAN.HAN PRODUCT SPEC 108-32103 APPLICATION SPEC	NAME HARD WARE KIT FOR CFP2 1X1 PRESS FIT (CAGE,HS,HS CLIP,COVER,SCREW)
MATERIAL SEE NOTES	4 PLC ±0.05 ANGLES ±1 FINISH SEE NOTES	114-32146 weight _	SIZE CAGE CODE DRAWING NO RESTRICTED TO   A 2 - C=2274842 -
-	-	CUSTOMER DRAWING	SCALE 1:1 SHEET 9 OF 13 REV B 2

А



2

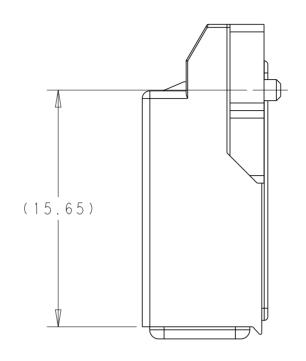
REVISIONS

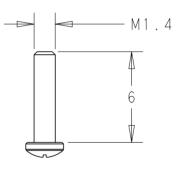
P	LTR	DESCRIPTION	DATE	DWN	APVD
	-	SEE SHEET 1	-	-	-

1

D

С

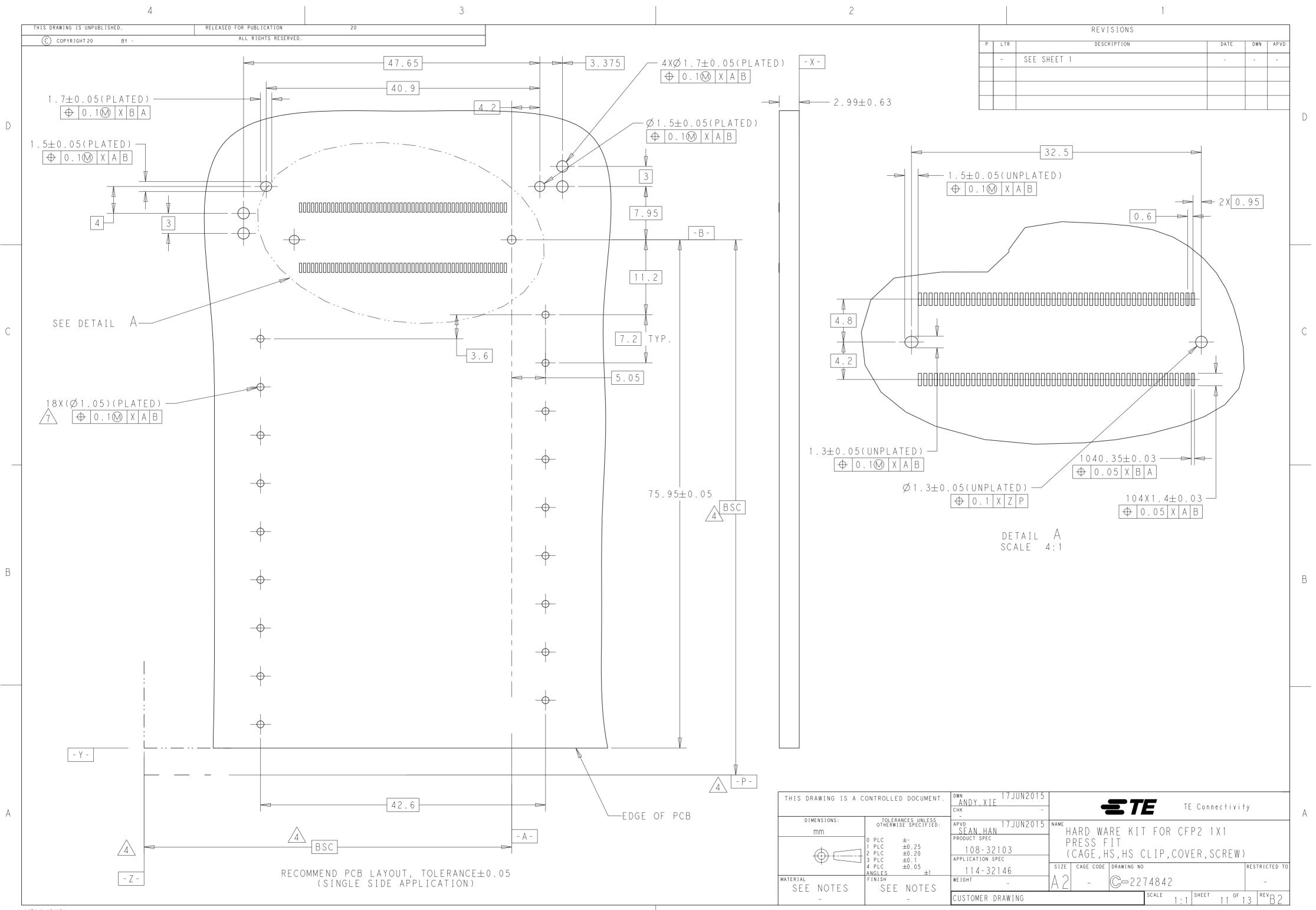


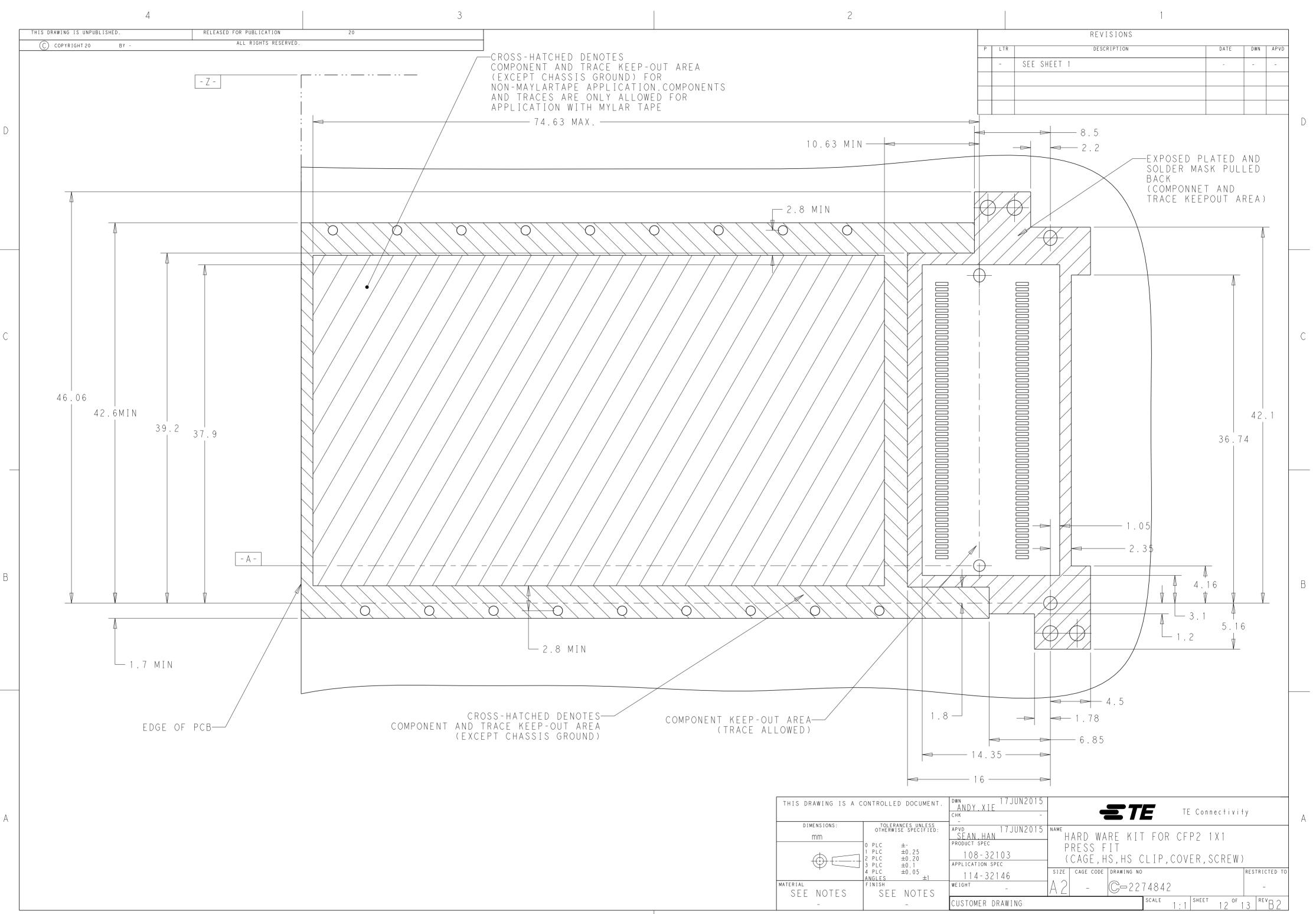


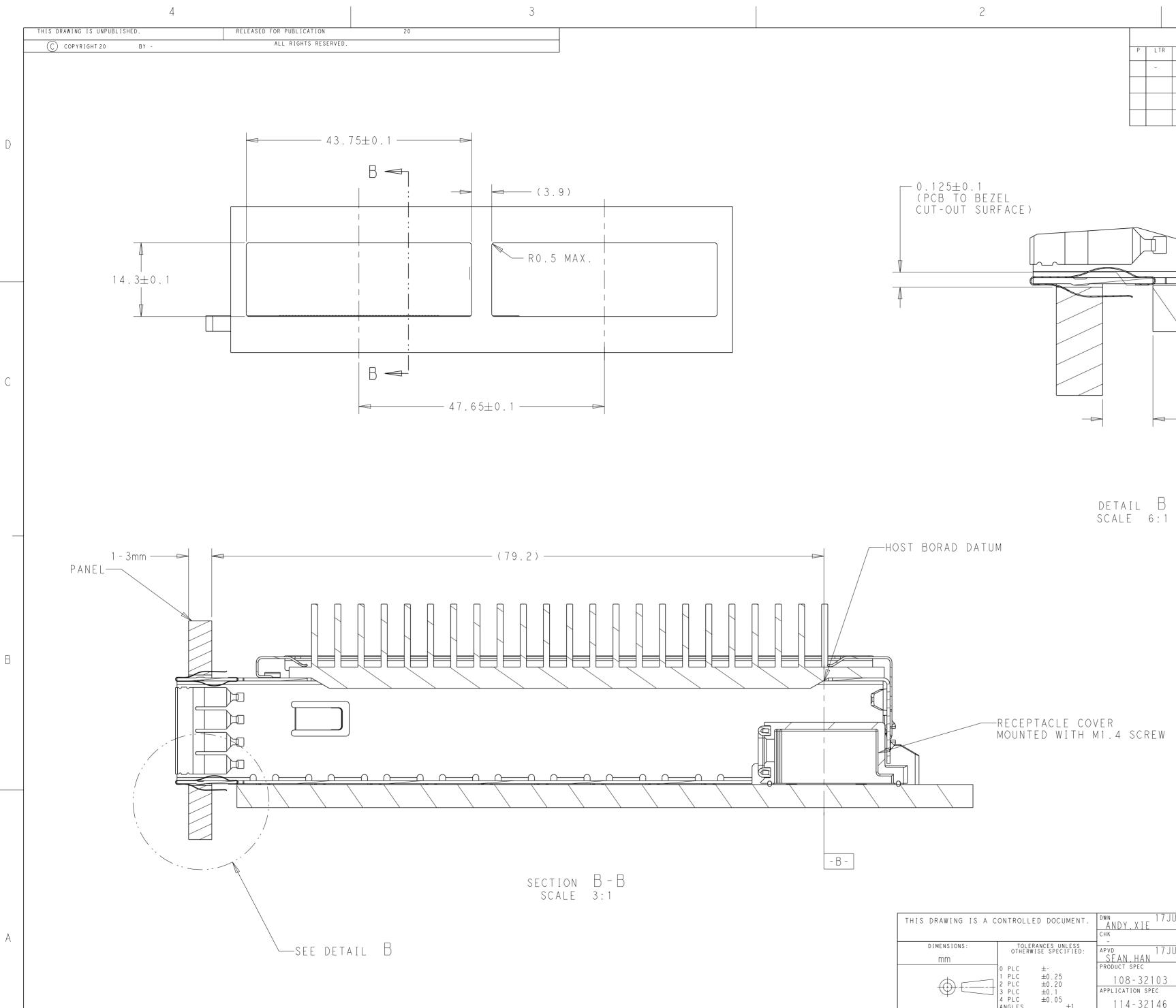


SCALE 4:1

THIS DRAWING IS A C	ONTROLLED DOCUMENT.	dwn 17JUN2015 ANDY.XIE chk -	TE Connectivity
	TOLERANCES UNLESS OTHERWISE SPECIFIED: 0 PLC ±- 1 PLC ±0.25 2 PLC ±0.20 3 PLC ±0.1	APVD 17JUN2015 SEAN.HAN PRODUCT SPEC 108-32103 APPLICATION SPEC	HARD WARE KIT FOR CFP2 1X1 PRESS FIT (CAGE,HS,HS CLIP,COVER,SCREW)
material SEE NOTES	4 PLC ±0.05 ANGLES ±1 FINISH SEE NOTES	114-32146 Weight -	SIZE CAGE CODE DRAWING NO A 2 - C=2274842 -
	SEE NOTES	CUSTOMER DRAWING	scale 1:1 sheet 10 of 13 Rev B2









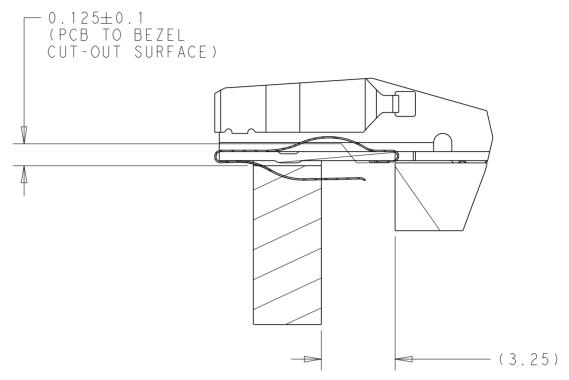
REVISIONS

P	LTR	DESCRIPTION	DATE	DWN	APVE
	-	SEE SHEET 1	-	-	-

1



С





THIS DRAWING IS A C	CONTROLLED DOCUMENT.	DWN 17JUN2015 ANDY.XIE снк -	TE Connectivity
DIMENSIONS:	TOLERANCES UNLESS OTHERWISE SPECIFIED: 0 PLC ±- 1 PLC ±0.25	APVD 17JUN2015 SEAN.HAN PRODUCT SPEC 108-32103	HARD WARE KIT FOR CFP2 1X1 PRESS FIT
	2 PLC ±0.20 3 PLC ±0.1 4 PLC ±0.05 ANGLES ±1	APPLICATION SPEC 114-32146	(CAGE, HS, HS CLIP, COVER, SCREW)
SEE NOTES -	SEE NOTES	WEIGHT - CUSTOMER DRAWING	A 2 - C=2274842 - scale 1:1 sheet 13 of 13 rev B 2